# EFFECT OF MALEIC ANHYDRIDE POLYPROPYLENE ON THE PROPERTIES OF COCONUT SHELL FILLED THERMOPLASTIC ELASTOMERIC OLEFIN COMPOSITES

Z.H. Tengku Faisal<sup>1.\*</sup>, Faisal Amri<sup>2</sup>, and Iqmal Tahir<sup>3</sup>

<sup>1</sup>Faculty of Engineering, Medan Area University, Medan, Indonesia 20233

<sup>2</sup>School of Material Engineering, University Malaysia Perlis, 02600 Jejawi Perlis Malaysia

<sup>3</sup>Department of Chemistry, Faculty of Mathematics and Natural Sciences, Universitas Gadjah Mada, Yogyakarta Indonesia 55281

Received June 2, 2010; Accepted July 1, 2010

## ABSTRACT

Coconut shell (CS) is one of agro-waste material which has high natural lignocellulosics content. This material provides a potential resource as a reinforcement agent in thermoplastic elastomeric olefin (TEO). In this study, CS was used as filler in TEO composites. The effect of CS loading and Maleic Anhydride Polypropylene (MAPP) as compatibilizer on mechanical properties, morphology and thermal properties were studied. Results show that the increasing of CS loading has increased the tensile strength, elongation at break and Young's modulus of TEO/CS composites. At similar content, the effect of PP-g-MA as compatibilizer has improved the tensile strength, elongation at break and Young's modulus of TEO/CS composites. The SEM study of the tensile fracture surface of compatibilized composites indicates that the presence of PP-g-MA increased the interfacial interaction. TGA results show that the composites with addition of MAPP as a compatibilizer has better the thermal stability compared to composites without addition of MAPP at 600 °C. DSC analysis showed that the addition of MAPP decreases the crystallinity of TEO/CS composites. It was found that the presence of MAPP will extended the molecular chain of the TEO/CS composites.

Keywords: thermoplastic olefin, coconut shell, compatibilizer, composites

## INTRODUCTION

In the past decade, natural plant materials in the form of fiber and/or particulate have been generally used as reinforcing fillers in polymer composites materials. These naturally occurring fillers are of interest since the production of composites using them inexpensive and their use can reduce environmental problems caused by the use of artificial fillers. Natural plant materials from agricultural residues and forest products' processing mainly consist of natural lignocellulosic polymers. As a result, they are subjected to thermal degradation during composite processing [1-2]. The advantages of natural plant fibres over traditional glass fibres are acceptable as good specific strengths and modulus, economical viability, low density, reduced tool wear, enhanced energy recovery, and good biodegradability [3].

Coconut shell is one of agricultural waste produced in coastal and tropical countries, made up of "stone cells" and are hard, porous, impregnated with lignins and tannin and a little uronic anhydrides. Many previous researchs primarily motivate by the properties of coconut shell that have high strength and modulus, easy to manufacture and results in considerable value addition. Coconut shell is mainly used as filler in the manufacture of thermoset moulding powder such as phenol

\* Corresponding author. Tel/Fax : +62-838-69068235 Email address : tengku\_faisalzh@yahoo.co.id formaldehyde moulding powder and it is a potential candidate for the development of new composites.

Thermoplastic elastomer is block copolymers of an amorphous rubbery block and hard-crystalline juctions. They exhibits an extraordinary combination of reprocessability, elasticity, toughness, low temperature, exibility and strength at relatively high temperature that make them ideal candidates for engineering applications requiring excellent flex fatigue and broad service temperature range. This set of properties is mainly due to the existence of temporary crosslinks tying the chains in an infinite network [4]. Commonly, inorganic fillers are added in TEO formulations to increase their stiffness, improve their dimensional stability, and lower the cost of the compounds. TEO find wide application in automotive parts, extruded profile for windows, cable insulation, footwear, packaging industry etc.

However, natural plant fibre reinforced polymeric composites, also have some disadvantages such as the incompatibility between the hydrophilic natural fibres and hydrophobic thermoplastic and thermoset matrices. It requires appropriate use of physical and chemical treatments to enhance the adhesion between fibre and the matrix [5]. Another problem of using biofillers as a reinforcing filler in the composites system are low degree of dispersion and poor interfacial adhesion between the hydrophilic bio-filler and the hydrophobic matrix polymer [6-8]. To enhance interfacial adhesion between the bio-filler and matrix polymer, many studies have been conducted by various treatment methods like filler surface treatment, using compatibilizer agents or physical pre-treatment. In order to improve the interfacial adhesion between filler and matrix, MAPP have been widely used as compatibilizing agents through the dry blending composites process.

Thermal analysis (TA) means analytical experimental techniques which measure the thermal behavior of a composites material as a function of temperature. The manufacturing temperature and variety of applications in industry of composites are influenced by the thermal characteristics of the coconut shell particles and TEO polymer in this study. Therefore, the thermal properties of TEO/CS composites were studied by using a thermal analyzer. Thermogravimetric (TG) analysis can measure the moisture content, thermal breakdown and thermal stability of TEO/CS materials. Differential Scanning Calorimetry (DSC) is the simplest and most widely used TG technique. Therefore, DSC can be used to measure the melting temperature  $(T_m)$  of TEO/CS composites.

The purpose of this research was to investigate the effect of CS loading and MAPP as compatibilizer on mechanical properties, morphology and thermal properties of TEO/CS composites. The thermal decomposition and thermal stability of TEO/CS composites was examined using TGA. The melting temperature (T<sub>m</sub>) and enthalpy ( $\Delta H_{f \text{ com}}$ ) of the TEO/CS composites were examined by DSC.

## **EXPERIMENTAL SECTION**

### Materials

Thermoplastic Elastomeric Olefin (TEO) used in this study was injection molding grade, from Lyondel Basell Industries (code Hostacom CA199AC) with MFI value of 2.5 g/10 min at 230 °C and density 0.890 g/cm<sup>3</sup>. Coconut shell was obtained from local market, Perlis, Malaysia.

### Instrumentation

A ball mill and Endecotts sieve was used for preparation of coconut shell. Preparation of composites is prepared using Z-blade mixer and electrically heated hydraulic press. Characterizations of the composite were done using Scanning Electron Microscope (SEM) model JEOL JSM 6460 LA Perkin Elmer Pyris Diamond TGA analyzer and Perkin Elmer DSC-7 analyzer.

#### Procedure

#### Preparation of material

Coconut shell was cleaned from waste and crushed into small pieces. After soaked in water for 2 weeks, coconut shell pieces dried in a vacuum oven at 80 °C for 24 h to remove moisture and then ground to a powder. The coconut shell powder was sieved to obtain the average filler sizes of 36  $\mu$ m (density, 2.2 g/cm<sup>3</sup>). The formulation of TEO/CS composites used in this study is shown in Table 1.

### **Mixing Procedure**

Composites were prepared in a Z-Blade mixer. Mixing was done at 180 °C and 50 rpm. TEO and MAPP were first charged to start the melt mixing. After 5 min the coconut shell (CS) was added and mixing continued until 17 min. At the end of 17 min, the composites were taken out and sheeted through a laboratory mill at 2.0 mm nip setting. The sample of composites was taken compression molded in an heated hydraulic electrically press. Hot-press procedures involved preheating at 180 °C and 150 kg/cm<sup>2</sup> for 6 min followed by compressing for 3 min at the same temperature and subsequent cooling under pressure for 2 min. Table 1 show the formulation of TEO/CS composite without and with MAPP. The chemical compositions of coconut shell are shown in Table 2.

## Morphology Study

Studies on the morphology of the tensile fracture surface of the composites were carried out using SEM. The fracture ends of the specimens were mounted on aluminum stubs and sputter coated with a thin layer of palladium to avoid electrostatic charging during examination.

Table	1.	Formulation	of	TEO/CS	composites	with
MAPP						

Materials	Composite	Composite	
	without MAPP	with MAPP	
TEO (php)	100	100	
Coconut shell/CS (php)	0, 10, 20, 30, 40	10, 20, 30, 40	
MAPP (php)	-	3*	
*O also farme we belt TEO			

\*3 php from weight TEO

Table 2. Chemical composition of coconut shell

Composition	Wt(%)	
Cellulose	26.6	
Lignin	29.4	
Pentosans	27.7	
Solvent extractives	4.2	
Uronic anhydrides	3.5	
Moisture	8.0	
Ash	0.6	

## Thermogravimetry Analysis

Thermogravimetry analysis of the composites was carried out with TGA analyzer. The sample weight about 15-25 mg were scanned from 50 to 600  $^{\circ}$ C using a nitrogen air flow of 50 mL/min and heating rate of 20  $^{\circ}$ C/min. The sample size was kept nearly the same for all tests.

## **Differential Scanning Calorimetry**

Thermal analysis measurements of selected systems were performed using a DSC. Samples of about 4 mg were heated from 25 to 250 °C using a nitrogen air flow of 50 mL/min and the heating rate of 10 °C/min. The melting and crystallization behavior of selected composites were also performed using DSC. The crystallinity ( $X_{com}$ ) of composites was determined using the following relationship:

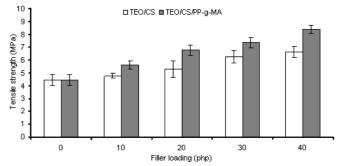
$$X_{\text{com}} (\% \text{ crystallinity}) = \frac{\Delta H_f}{\Delta H^o_f} x100\%$$
(1)

Where  $\Delta H_f$  and  $\Delta H_f^{\circ}$  are enthalpy of fusion of the system and enthalpy of fusion of perfectly (100%) crystalline PP, respectively. For  $\Delta H_f^{\circ}$  (PP) a value of 209 J/g was used for 100% crystalline TEO [9].  $X_{com}$ , which is calculated using this equation, however, it only gives the overall crystallinity of the composites based on the total weight of composites including noncrystalline fractions, and it is not the true crystallinity of the TEO phase.

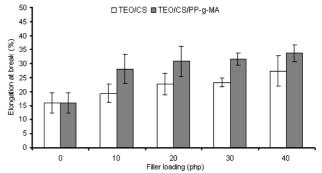
### **RESULT AND DISCUSSION**

The effect of filler loading on the tensile strength of TEO/CS composites without and with PP-g-MA is shown in Fig. 1. It can be seen that the tensile strength of the composites increases with increasing filler loading. The tensile strength of the composites increases due to the ability of the filler to support stress transferred from the matrix. However, this ability due to the properties of coconut shell as a filler that have high toughness and high lignin content. Lignin not only holds the bio-flour together, but also acts as a stiffening agent for the cellulose molecules within bio-flour cell wall [10]. The lignin and waxes produces a rough surface and causing a fibrillation in the fibers of cellulose. This will enlarging the surface area of contact with the polymeric matrix which produces better fiber-matrix adhesion and increase mechanical properties. Therefore, the lignin and cellulose content of CS has an influence on the strength of CS and the tensile strength of composites [11-12].

At a similar filler loading, with the addition of the compatibilizing agent (PP-g-MA), tensile strength of the composites significantly improved compare to composites without PP-g-MA. The present of maleic anhydride in the PP-g-MA not only provides polar interactions, but can covalently link to the hydroxyl groups



**Fig 1.** Effect of filler loading on tensile strength of TEO/CS composites without and with PP-g-MA

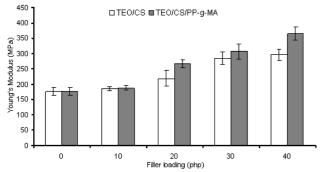


**Fig 2.** Effect of filler loading on elongation at break of TEO/CS composites without and with PP-g-MA


on the lignocellulosic fiber. Esterification reaction and hydrogen-bond interaction may take place at the interface of the cellulosic filler and the PP-g-MA. The compatibilizing agent (PP-g-MA) chemically bonded with hydrophilic filler and blended by wetting in the polymer chain. This indicates that the PP-g-MA as compatibilizer agents has resulting an improvement of the interfacial bonding and dispersion between the filler and matrix as shown later in SEM morphology.

The effect of filler loading on elongation at break is shown in Fig. 2. When the filler loading increased, the elongation at break of the composites will slightly increased. It is due to the high lignin content in the coconut shell. Lignin properties, which are amorphous and behave like a co-compatibilizer or plasticization agent, display strong molecular interaction with TEO and probably chemical bonds can be easily created and firstly between them. At similar filler loading, the composites with addition of PP-g-MA exhibit higher elongation at break compare to composites without PPg-MA. It is a clear indication that PP-g-MA improved adhesion at the interface between coconut shell and TEO. Habibi et al [12] also reported a similar result on and processing characterization of reinforced polyethylene composites made with lignocellulosic fibers from Egyptian agro-industrial residues.

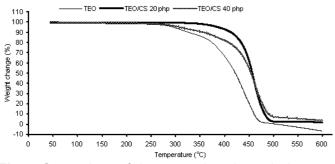
Fig. 3 shows the effect of filler loading on Young's modulus of TEO/CS composites without and with PP-g-



**Fig 3.** Effect of filler loading on Young's modulus of TEO/CS composites without and with PP-g-MA



**Fig 4.** SEM micrograph of tensile fracture surface of TEO/CS composites (a) without PP-g-MA (20 php, 200x), (b) with PP-g-MA (40 php, 200x), (c) with PP-g-MA (20 php, 400x), (b) without PP-g-MA (40 php, 200x)



**Fig 5.** Comparison of thermogravimetric analysis curve of TEO/CS composites without MAPP at 0, 20 and 40 php

MA. The Young's' modulus of TEO/CS composites increases with increasing coconut shell loading. It is known that filler, which has higher stiffness than the

matrix can increase the modulus of the composites. At a similar filler loading, Young's modulus of composites with addition PP-g-MA exhibits the highest value compare to the composites without addition PP-g-MA. The increase in the Young's modulus due to the addition of PP-g-MA can be attributed to the better adhesion between the CS and the TEO by chemical interaction. Better adhesion yields to more restriction to deformation capacity of the matrix in the elastic zone increasing Young's modulus. This result provides evidence that the stiffness of the TEO/CS composites increases with the introduction of PP-g-MA as the compatibilizer.

The scanning electron microscope (SEM) was used to compare the tensile fracture surface of coconut shell filled TEO composites containing 20 and 40 php of coconut shell. SEM micrograph of the fracture surfaces of TEO/CS composites without and with PP-g-MA are shown in Fig. 4, respectively. The micrograph of the composites without PP-g-MA in Fig. 4 (a) and (b) indicates better wetting of coconut shell by the TEO matrix due to the high lignin content in coconut shell that behave like co-compatibilizer. As the amount of filler content increase, the tendency for interaction between coconut shell and TEO will be increases. Consequently, composites with higher filler content exhibit higher tensile properties as discuss before.

The tensile fracture surfaces of TEO/CS composites with PP-g-MA are shown in Fig. 4 (c) and (d). The both of Figures show that there is less evidence of filler pull out and better interfacial adhesion between the filler and the matrix. The composite with introduction of PP-g-MA as the compatibilizer has more homogeneous dispersion of filler and better wetting by compared to composites without addition of PP-g-MA.

The comparison of thermogravimetric analysis curve of TEO/CS composites without and with MAPP at 20 and 40 php of coconut shell is shown in Fig. 5. It can be seen as CS loading increased, the thermal stability and decomposition temperature of TEO/CS composites without MAPP decreased and the ash content of TEO/CS composites increased. The graph exhibits that mass change occur from approximately 250–500 °C, which is due to the decomposition of three major constituents of CS filler, namely cellulose, hemicellulose and lignin. Lignocellulosic materials are chemically decomposed in the range of 150-500 °C. Cellulose decomposes between 275-350 °C and lignin between 250-500 °C [13]. Therefore, as the content of lignin and cellulose increased, the thermal stability of the composites increased at high temperature.

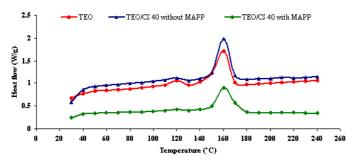
From Table 3, it can be seen that the degradation temperature corresponding to the major total weight loss decreased with the addition of MAPP as a compatibilizer in the composites. The TEO/CS composites

	Weight Loss (%)				
Temperature	TEO	TEO/CS (20	TEO/CS (20	TEO/CS (40	TEO/CS (40
(°C)		php) without	php) with	php) without	php) with
		MAPP	MAPP	MAPP	MAPP
100	0.391	0.320	0.218	0.333	0.105
150	0.655	0.020	0.387	0.41	0.382
200	0.675	0.034	0.549	0.264	0.981
250	0.338	0.068	0.272	0.281	0.233
300	3.510	0.125	2.724	2.671	2.520
350	7.926	1.040	5.114	4.903	7.231
400	19.751	5.282	8.718	14.844	11.807
450	45.972	30.476	27.417	46.789	25.570
500	20.763	60.204	47.412	24.853	40.036
550	0.019	0.271	1.524	1.315	2.264
600	0.000	0.298	1.488	1.581	2.267
total	98.954	98.138	95.938	98.129	93.396

Table 3. Percentage weight loss of the TEO/CS composites with and without MAPP at different filler loading and temperature

Table 4. The thermal parameter DSC of TEO/CS composites with and without MAPP at different filler loading

Composites	Melting Temperature, Tm (°C)	∆H <sub>fcom</sub> (J/g)	$X_{com}$ (% crystallinity )
TEO	163.60	37.64	18.01
TEO/CS 20 php	161.45	30.19	14.45
TEO/CS 20 php/MAPP	162.38	29.22	13.98
TEO/CS 40 php	163.18	27.69	13.25
TEO/CS 40 php/MAPP	163.38	20.86	9.98



**Fig 6.** Comparison of differential scanning calorimetry (DSC) curve of TEO/CS composites with and without MAPP at 40 php CS

with MAPP have the higher thermal stability compared to the composites without MAPP. This conditions dues to the enhanced TEO/CS adhesion by the compatibilizer agent (MAPP) at the interface. This means that the strong bonding between the hydrophilic CS and the hydrophobic TEO induced by MAPP restricted the thermal expansion. A similar observation was also reported by Joseph et al. [13] who studied the thermal and crystallization studies of short sisal fiber reinforced polypropylene composites.

Fig. 6 shows the differential scanning calorimetric (DSC) curve of the TEO/CS composites with and without MAPP at 40 php of coconut shell. Table 4 summarizes

the thermal parameter DSC of the TEO/CS composites with and without MAPP at different CS loading. It can be seen from Table 4 that the value of  $\Delta H_{fcom}$  and  $X_{com}$  decreased with increasing CS loading. This is due to the decrease in TEO concentration at high CS loading. At a similar filler loading, the TEO/CS composites with MAPP exhibites lower value of  $\Delta H_{fcom}$  and  $X_{com}$  compare to the composites without MAPP. The decreasing in  $\Delta H_{fcom}$  and  $X_{com}$  of TEO/CS/MAPP composites might be due to the effect of the addition of MAPP as a compatibilizer will extended the molecular chain of the composites. The addition of MAPP seems to hinder the formation of crystalline domains of the surrounding polymeric matrix.

#### CONCLUSION

The addition of PP-g-MA as the compatibilizer to the TEO/CS composites have improved the tensile strength, elongation at break, and Young's modulus compared to the TEO/CS composites without PP-g-MA. The higher tensile strength, elongation in break and Young's modulus was found on 40 php filler loading. Scanning electron microscope showed that the interfacial interaction and adhesion between coconut shell and TEO matrix were improved with addition of PP-g-MA as the compatibilizer. The results from thermal properties show that the increasing of coconut shell loading increased the thermal stability and decrease the crystallinity of TEO/CS composites. Thermogravimetric analysis exhibit that the addition of MAPP as a compatibilizer in the composites increased the thermal stability of TEO/CS compare to the composites without MAPP. Differential Scanning Calorimetry analysis indicates that the addition of MAPP as a compatibilizer decreases the crystallinity of TEO/CS composites.

## REFERENCES

- 1. Bledzki, A.K., Sperber, V.E., and Faruk, O., 2002, *Rapra Rev. Rep.*, 13, 1–144.
- 2. Saheb, D.N., and Jog, J.P., 1999, *Adv. Polym. Technol.*, 18, 351–363.
- 3. Bolton, J., 1995, Outlook Agric., 24, 85–89.
- 4. Aso. O., Eguaiazabal, J.I., and Nazabal, J., 2007, *Compos. Sci. Technol.*, 67, 2854–2863.
- 5. Gassan, J., and Cutowski, V.S., 2000, *Compos. Sci. Technol.*, 60, 28, 57–63.

- 6. Demir, H., Atikler, B.D., and Tihminlioglu, F., 2006, *Composites Part A*, 37, 447–456.
- 7. Son, J., Kim, H.J., and Lee, P.W., 2001, *J. Appl. Polym. Sci.*, 82, 11, 2709–2718.
- Tserki, V., Matzinos, P., Kokkou, S., and Panayiotou, C., 2005, *Composites Part A*, 36, 965– 974.
- 9. Brandup, J., and Immergut, E.H., 1988, *Polymer Handbook* 3, Wiley, New York.
- 10. Kim, H.S., Lee, B.H., Choi, S.W., Kim, S., and Kim, H.J., 2007, *Composites Part A*, 38, 1473–1482.
- 11. Ichazo, M.N., Albano, C., Gonzales, J., Perera, R., and Candal, M.V., 2001, *Compos. Struct.*, 54, 207– 214.
- Habibi, Y., El-Zawawy, W.K., Maha, M.I., and Dufresne, A., 2008, *Compos. Sci. Technol.*, 68, 1877–1885.
- 13. Kim, H.S., Yang, H.S., Kim, H.J., and Park, H.J., 2004, *J. Therm. Anal. Calorim.*, 76, 253–266.
- Joseph, P.H., Joseph, K., Thomas, S., Pillai, C.K.S., Prasad, V.S., Greoninckx, G., and Sarkisova, M., 2003, *Composites Part A*, 34, 253– 266.