Preliminary Study on Extraction of Bio-flocculants from Okra and Chinese Yam

Chai Siah Lee ^{1,2} Mei Fong Chong ^{*1} John Robinson ² Eleanor Binner ²

¹ Centre of Excellence for Green Technologies, Department of Chemical and Environmental Engineering, Faculty of Engineering, The University of Nottingham Malaysia Campus, 43500 Semenyih, Selangor, Malaysia.

² Microwave Process Engineering, Faculty of Engineering, University of Nottingham, University Park, Nottingham, NG7 2RD.

*e-mail : MeiFong.Chong@nottingham.edu.my

Natural bio-flocculants were extracted from okra and Chinese yam using water extraction method, and the extract yield and their flocculating abilities were evaluated. Results showed that extraction of okra with seed removal and incubation followed by freeze drying enhanced the extract yield by 91% and improved the flocculating ability greatly by achieving solids removal of above 99% when compared with extraction without incubation and followed by oven drying. The effect of an incubation step was further investigated by using Chinese yam. With incubation, a higher extract yield of 2.95% was obtained compared with the extraction without incubation at 2.13% and high flocculating ability was achieved at 99.5% solids removal. To further investigate the application of bio-flocculants, the samples with the highest extract yield and flocculating ability were selected for a case study focusing on treatment of oleochemical wastewater. Yam bio-flocculant showed its flocculating activity with 80% solids removal when it was coupled with coagulant without pH alteration. However, pH adjustment was required for okra bio-flocculants. In conclusion, highly efficient okra and yam bio-flocculants were successfully extracted and their applicability to wastewater treatment was proven.

Keywords : Okra; Chinese yam; bio-flocculant; extraction; flocculation; wastewater treatment.

INTRODUCTION

Flocculation is one of the most important industrial processes for water and wastewater treatment because of its high efficiency and facile operation (Yang *et al.* 2012). At present, inorganic metalbased and synthetic polymeric flocculants are commonly used in flocculation process. However, the presence of metal ions or noxious monomers in treated water may have unwelcome implications to both related ecosystems and human health (Wang *et al.* 2013, Yang *et al.* 2013). Due to higher requirements on discharged water quality and environmental protection, synthesis of natural bioflocculants is urgently required.

In recent years, bio-polymer flocculants extracted from plant materials have received substantial attention in industrial wastewater treatment on account of their biodegradability, environmental friendliness and widespread abundance in nature (Renault et al. 2009). Plant-based bio-flocculants derived from Hibiscus/Abelmoschus esculentus (okra), Malva sylvestris (Mallow), Plantago psyllium (Psyllium), Plantago ovata (Isabgol), Tamarindus indica (Tamarind), Trigonella foenum-graecum and (Fenugreek) exhibit efficient flocculating performance in removal of environmentalconcerned parameters (e.g. suspended solids (SS), chemical oxygen demand, dye and colour) in treatment of various types of wastewater (A. Mishra 2002, Al-Hamadani et al. 2011, Anastasakis et al. 2009, Mishra et al. 2003, Mishra et al. 2005, Mishra et al. 2006, Mishra et al. 2002, Mishra et al. 2004). However, the flocculating abilities of bio-flocculants were tested in treatment of wastewater low in solids concentration (<1 g/L). The flocculating performance of bioflocculants in treatment of solution high in SS (> 10 g/L) has not been reported thus far. Therefore, the flocculating efficiency of okra bio-flocculant in the clarification of kaolin slurry with high SS concentration (59.8 g/L) was investigated in this study. In addition, the flocculating activity of a new plant-based bio-flocculant extracted from Dioscorea opposita (Chinese yam) was reported for the first time.

Flocculating closely properties are related processing to and drying conditions; however no published work has addressed this topic. Thus, the main objective of this work was to investigate the preparation of eco-friendly okra bioflocculant by using water extraction method with special attention on the effects of seed removal, incubation step during extraction and different drying methods (oven and freeze) on the extraction and flocculating efficiency in clarification of kaolin slurry. The effect of incubation was further evaluated in extraction of Chinese yam bio-flocculant. With the aim to further explore the applicability of these bio-flocculants, the flocculating ability in solids removal from oleo-chemical wastewater was investigated.

MATERIALS AND METHODS

Materials

Okra and Chinese yam were sourced from Selangor region in Malaysia. Kaolin slurry was purchased from Kaolin Malaysia Sdn. Bhd and stored at room temperature (RT). Oleo-chemical effluent was collected freshly from a wastewater treatment plant in Palm Oleo Sdn. Bhd, Malaysia. Sodium hydroxide (NaOH, ≥98%, anhydrous) was purchased from Sigma-Aldrich Co., Malaysia. The polyaluminum chloride (PAC), cationic (FO 4400 SH) and anionic (AN 934 SH) polyacrylamides with 30% g/mol charge density and 1.5×10^{7} molecular weight were purchased from SNF Floerger dealer (KemPro Sdn. Bhd.) in Malaysia.

Parameters (unit)	Mean ± Standard deviation			
Farameters (unit)	Kaolin slurry	Oleo-chemical wastewater		
рН	4.6 ± 0.3	6.0 ± 0.4		
Suspended solids (mg/L)	59760 ± 0.9	197 ± 0.9		

Preparation of Kaolin and Oleo-Chemical Wastewater Samples

Kaolin slurry and oleo-chemical wastewater were freshly prepared for each Jar test. The solution was steadily mixed at RT for re-suspension of sedimented solids in water and it was sampled during stirring to ensure homogeneity. The pH was measured and SS measurement were taken with colorimeter (DR/890, HACH, USA) according to Standard Method 8006 (USEPA September 2012).

Bio-Flocculants Extraction

The fresh plant materials were washed with deionised water (ddH_2O). The upper

crown head and the seeds inside the okra pods were removed, and the skin of Chinese yam was peeled off. Afterward, 100 g of okra pods and the yam fruits were sliced into 5-10 mm cubes. The sliced plant materials were ground and mixed with 100 ml ddH₂O in conical flasks. The flasks were sealed and extracted together in a shaker bath at 300 rpm for 3 hours at RT. Then, the extracts were incubated at 90 °C in the shaker bath for half hour. After extraction, the flasks were kept aside at RT for 1 hour for complete release of the mucilage into water (Ameena *et al.* 2010).

The marc was separated from the extract by filtration and the filtered marc

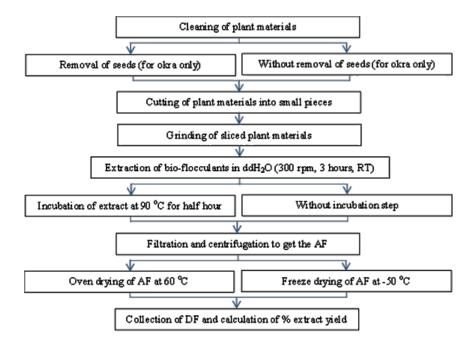


Figure 1. Schematic view of overall extraction process of bio-flocculants

subjected to centrifugation at 7000 rpm for 20 minutes to recover the remainder of the extract. A sample of aqueous bioflocculant (AF) was sent for oven or freeze drying while the rest was kept at 4 °C before further testing on its flocculating property. A schematic of overall extraction procedures of bio-flocculants is presented in figure 1.

Drying of Bio-Flocculants

For oven drying, a sample of AF was dried in a hot air oven at 60 °C (UNB 500, Memmert, Germany) until a constant weight was obtained. The predetermined volume of AF was pre-frozen at -20 °C for 24 hours before freeze drying. Then, the samples were dried in vacuum condition in a freeze dryer (Alpha 1-2 LD_{Plus}, Christ, Germany) at -50 °C for 30 hours. After drying, the dried bio-flocculants (DF) were

stored in a dessicator at RT. The extract yield was calculated using equation 1.

 $\% extract yield = \frac{mass of dried extract}{mass of plant materials} x 100\%$ (1)

Experimental Design

The effects of seed removal, an incubation step during extraction and drying method on the extract yield and flocculating ability were studied by using single factor experimental design method. The design of the experimental work with the results of % extract yield, the dosage of bio-flocculants used in clarification of kaolin slurry and the obtained SVI values are summarised in Table 2.

Flocculation Analysis

Jar tests were used to evaluate the flocculating abilities of bio-flocculants in flocculation of kaolin slurry and oleo-

Plant	Experiment	Seeds	Incubation	Drying	%	Bio-	SVI
materials	set	removal		method	extract	flocculant	(ml/g)
					yield	dose	
						(mg/L)	
Okra	OAF 1-1	No	Yes	No	-	290	0.03
	ODF 1-2	No	Yes	Oven	0.86	1000	0.85
	ODF 1-3	No	Yes	Freeze	2.82	290	0.03
	OAF 2-1	Yes	Yes	No	-	290	0.04
	ODF 2-2	Yes	Yes	Oven	0.97	1000	0.82
	ODF 2-3	Yes	Yes	Freeze	2.92	290	0.03
	OAF 3-1	Yes	No	No	-	1450	0.78
	ODF 3-2	Yes	No	Oven	0.25	1560	0.98
Chinese yam	YAF 4-1	-	No	No	-	3600	0.02
	YDF 4-2	-	No	Freeze	2.13	3600	0.01
	YAF 5-1	-	Yes	No	-	2950	0.01
	YDF 5-2	-	Yes	Freeze	2.95	2950	0.01

Table 2. Experimental design with the results of extraction and flocculation of kaolin slurry

chemical wastewater at RT with a Jar Tester (ET720, Lovibond, Germany). Coagulant was injected into the solution followed by pH adjustment with NaOH if necessary followed by addition of flocculant at stirring of 200 rpm. The flocculation process consisted of stirring at 200 rpm for 1 minute, followed by stirring at 100 rpm for 2 minutes and settling for 30 minutes. The settled flocs volume was taken for calculation of sludge volume index (SVI) according to Method 2710D (ASN Jan 1999) and the SS of supernatant were measured.

RESULT AND DISCUSSIONS

Extraction Efficiency

The effects of seed removal, an incubation step and drying methods on the extract yield are shown in Table 2 and the standard deviation was controlled within 10%. The drying method showed the most apparent impact on the extract yield, followed by the incubation step and finally seed removal for okra bio-flocculant extraction.

Extraction of okra without seeds produced slightly higher extract yield compared to extraction with seeds; the increment of extract yield were 11.3% and 3.4% for oven and freeze drying respectively. A study (Sanjeet Kumar 2010) has reported that mucilaginous substances are in the okra extract usually concentrated in the pod walls and not in the seeds. Therefore, it can be concluded that the presence of seeds in okra extraction has no contribution to the extraction efficiency of okra bio-flocculant.

The extract yield was enhanced by 74.2% and 27.8% for okra and Chinese yam separately with addition of an incubation step at 90 °C for half hour after extraction at RT. Extraction at the elevated temperature would reduce the viscosity of the solvent and enhance the penetration of solvent into the plant matrix and thus resulted in faster mass transfer of watersoluble active components from the cell wall into the extract (Amid *et al.* 2012, Samavati 2013).

The highest extract yield of okra was obtained with freeze drying compared to oven drying; the yield was increased by 66.8% and 69.5% for extraction without seeds and extraction with seeds The respectively. low temperature maintained in freeze drying may minimise the destructive forces of heat during drying and thus prevent the degradation of heat-sensitive components (Ghasemi Pirbalouti et al. 2013). However, oven drying at 60 °C may cause degradation of heat-sensitive volatile constituents (Rahimmalek et al. 2013). Other studies showed identical findings where higher essential oil yield was obtained through freeze drying compared to oven drying above 50 °C (Ghasemi Pirbalouti et al. 2013, RahimmalekGoli 2013).

In summary, the highest efficiency of okra extraction was obtained at processing conditions of seed removal and addition of an incubation step at 90 °C in extraction followed by freeze drying. Meantime, addition of an incubation step and use of freeze drying were preferable for higher extraction efficiency of yam bio-flocculant.

Flocculation Efficiency Clarification of Kaolin Slurry

flocculating bio-The abilities of flocculants prepared under different processing conditions was evaluated based on the quantity of flocculant dosage used to achieve nearly 100% SS removal and the results are presented in Table 2. Direct flocculation process was employed in clarification of kaolin slurry where no coagulant and pH adjustment were required.

It was seen that seed removal in okra extraction did not exert an obvious effect on the solid removal because bioflocculants OAF 1-1 with 2-1 and ODF 1-3 with 2-3 exhibited similar flocculating efficiency in removal of nearly 100% of SS at dosage of 290 mg/L. Addition of an incubation step during extraction was verified to be significant to enhance the flocculating abilities of okra and yam bioflocculants. In order to attain high solid removal efficiency, much higher flocculant dosage was needed for both bioflocculants extracted without incubation step (OAF 3-1 and YAF 4-1) compared with bio-flocculants extracted with incubation step (OAF 2-1 and YAF 5-1). Thus, it was postulated that some active ingredients with flocculating property could be extracted at high temperature, which was 90 °C in this case.

Bio-flocculants were found to be sensitive to oven drying at 60 °C, lower flocculating efficiency was obtained after drying where higher dosage was needed for ODF 1-2, 2-2 and 3-2 compared with bio-flocculants without drying (OAF 1-1, 2-1 and 3-1). Functional properties of hydrocolloid gums could be significantly altered by the drying processes (Jaya *et al.* 2009), which is consistent with the findings in this work. Drying at high temperature for long period is not recommended in bio-flocculants production because it may degrade the high molecular weight hydrophilic bio-polymers and thus affect the formation of strong bridging flocculation.

The DF obtained with freeze drying (ODF 2-3 and YAF 5-2) was found to exhibit the flocculating abilities as efficient as AF (OAF 2-1 and YAF 5-1). Freeze drying conducted at very low temperature prevents the degradation or deterioration of the active ingredients high in flocculating ability (Ghasemi Pirbalouti et al. 2013, Ratti 2001). For all experiments, the SVI values as shown in Table 2 were well below 100 ml/g which was desirable because it indicated good settling characteristics of the flocs formed (Adrianus van Haandel 2012).

Figure 2 shows the comparison pictures of kaolin slurry before treatment and after treatment with okra bio-flocculant (OAF 2-1). After treatment, the supernatant looked clear with a low content of SS of 4 mg/L relative to the initial kaolin suspension of 59.76 g/L. These results indicated that okra bio-flocculant is very efficient in solids removal from solution high in suspended solids.

The flocculating performance of the bio-flocculants was compared with PAC and polyacrylamides, the results are displayed in figure 3. The increment order of flocculant dosage for different types of flocculants was polyacrylamides < okra bio-flocculant < PAC < yam bio-flocculant.


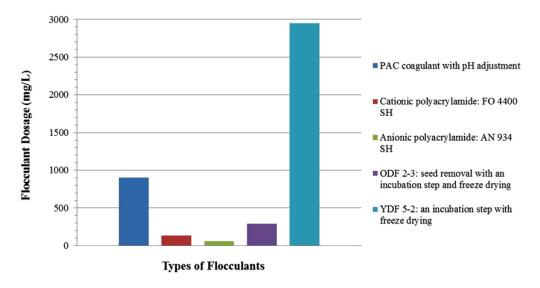
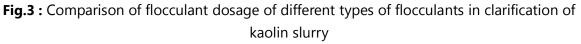


Fig.2 : Flocculation effects of okra bio-flocculant in clarification of kaolin slurry (a) before treatment, (b) after treatment, and (c) the flocs formed





Okra bio-flocculant was as efficient as polyacrylamides in solids removal if higher dosage was used in treatment, but it exhibited higher flocculating performance than PAC where lower dosage and no pH adjustment were needed for bioflocculation. For yam bio-flocculant, its flocculating activity was proven but a considerably higher dosage was required to achieve the same level of flocculating efficiency as commercial flocculants.

The most efficient bio-flocculants (OAF 2-1 and YAF 5-1) identified in clarification of kaolin slurry were selected to explore their potential feasibility in treatment of

real oleo-chemical wastewater.

Flocculation of Oleo – Chemical Wastewater

The flocculating results of bioflocculants,PAC and polyacrylamides in treatment of oleo-chemical wastewater are shown in Table 3 and figure 4.

PAC with high dosage coupled with pH adjustment to neutral value was required in order to achive high removal of SS. Application of metal salts without flocculant in wastewater treatment is usually associated with flocculation mechanism of charge neutralisation where

ol	eo-chemical wa	stewater				
PAC dose	рН	Type of	Flocculant	Contents	% removal	SVI
(mg/L)	adjustment	flocculant	dose	of SS of SS		(ml/g)
			(mg/L)	(mg/L)		
900	Adjust to pH 7	-	-	7	96.45%	2.54
3600	Adjust to pH 7	-	-	1	99.5%	2.54
-	-	AN 934 SH	20	Ν	lo floc is formed.	
0.18	-		10	4	97.97%	0.25
-	-	FO 4400 SH	165	Ν	lo floc is formed.	
0.18	-		165	Ν	lo floc is formed.	
3600	Adjust to pH 7		165	20	89.85%	4.31
-	-	OAF 2-1	580	Ν	lo floc is formed.	
0.18	-		580	Ν	lo floc is formed.	
3600	Adjust to pH 7		1740	23	88.3%	2.2
-	-	YAF 5-1	1180	Ν	lo floc is formed.	
0.18	-		590	22	88.83%	0.25
-	-	YDF 5-2	1180	Ν	lo floc is formed.	
0.18	-		590	49	75.13%	0.25
0.18	-		1180	37	81.22%	0.25

Table 3. Flocculating abilities of bio-flocculants and commercial flocculants in treatment of oleo-chemical wastewater



Fig.4 : Flocculation effects of different flocculants in treatment of oleo-chemical wastewater: (a) before treatment, (b) PAC coupled with yam bio-flocculant, (c) PAC with pH adjustment, (d) PAC coupled with AN 934 SH

the micro-flocs formed are weaker and settled slowly (Figure 4c) (Ahmad *et al.* 2008), thus high dosage was required in this case study.

The results showed that polyacrylamides and bio-flocculants did not show flocculating ability in direct flocculation process, there was no formation of flocs. Direct flocculation is limited to the application in organic-based wastewater with high concentration of SS (Chong 2012, Lee *et al.*), which was contradicted to treatment of oleochemical wastewater low in SS. Coagulation-flocculation process is commonly preferable in treatment of wastewater low in SS (Chong 2012).

Anionic polyacrylamide displayed high flocculating efficiency if it was used with small amount of PAC (0.18 mg/L) in wastewater treatment (Figure 4d). Yam bio-flocculant (YAF 5-1) exhibited the similar flocculating property as anionic polyacrylamide but higher dosage was requied. After the bio-flocculation, the particles clustered to flocs and precipitated while the supernatant looked clean (Figure 4b). These results further demonstrated that the extracted bioflocculants played a key role in the removal of SS, which met the requirements for an efficient flocculant.

Meanwhile, cationic polyacrylamide and okra bio-flocculant demonstrated their flocculating effects if high dosage of PAC followed by pH adjustment was performed before addition of flocculant. At the neutral pH, the suspended sludge particles aggregate easily into micro flocs due to the formation of cationic species followed surface neutralisation by charge (Suopajärvi et al. 2013). Flocculant helps to agglomerate the slow settling micro-flocs to form larger and denser flocs (Lee et al. 2012).

CONCLUSIONS

Efficient and eco-friendly okra and bio-flocculants Chinese vam were successfully extracted with a simple and green extraction method. Seed removal and addition of an incubation step during extraction followed by freeze drying was recommended for prepation of okra bio-Meanwhile, addition of flocculant. incubation step was further verified to be important in extraction of yam bioflocculant. Okra bio-flocculant exhibited higher flocculating ability than PAC due to lower dosage and no pH alteration were required in bio-flocculation. However, higher dosage of okra bio-flocculant (290 mg/L) were required to have comparable performance to the polyacrylamides (133 mq/L) in solid removal. Hence, optimisation of processing methods and conditions is recommended to further enhance the flocculating abilities of bioflocculants. As the last conclusion, the high suspended solids removal to the kaolin slurry and oleo-chemical wastewater as well as the biodegradable and bio-safe characteristics suggest bio-flocculants as efficient flocculants to replace conventional flocculants in treatment of water and industrial wastewater.

Abbreviations

AF	:	Aqueous bio-flocculant
DF	:	Dried bio-flocculant
ddH_2O	:	Deionised water
NaOH	:	Sodium hydroxide
OAF	:	Okra aqueous bio-flocculant
ODF	:	Okra dried bio-flocculant
PAC	:	Polyaluminium chloride
RT	:	Room temperature
SS	:	Suspended solids
SVI	:	Sludge volume index
YAF	:	Yam aqueous bio-flocculant
YDF	:	Yam dried bio-flocculant

REFERENCES

- A. Mishra, M. A., M. Bajpai, S. Rajani and R.P. Mishra (2002). Plantago psyllium mucilage for sewage and tannery effluent treatment, *Iranian Polymer Journal* 11(6), 381-386.
- Adrianus van Haandel, J. v. d. L. (2012). Handbook Biological Waste Water Treatment - Design and Optimisation of Activated Sludge Systems, IWA

Publishing.

- 3. Ahmad, A. L., S. S. Wong, *et al.* (2008). Improvement of alum and PACI coagulation by polyacrylamides (PAMs) for the treatment of pulp and paper mill wastewater, *Chemical Engineering Journal*, 137(3), 510-517.
- Al-Hamadani, Y. A. J., M. S. Yusoff, et al. (2011). Application of psyllium husk as coagulant and coagulant aid in semiaerobic landfill leachate treatment, *Journal of Hazardous Materials*, 190(1–3), 582-587.
- Ameena, K., C. Dilip, et al. (2010). Isolation of the mucilages from Hibiscus rosasinensis linn. and Okra (Abelmoschus esculentus linn.) and studies of the binding effects of the mucilages, Asian Pacific Journal of Tropical Medicine, 3(7), 539-543.
- Amid, B. T. and H. Mirhosseini (2012). Optimisation of aqueous extraction of gum from durian (Durio zibethinus) seed: A potential, low cost source of hydrocolloid, *Food Chemistry*, 132(3), 1258-1268.
- Anastasakis, K., D. Kalderis, et al. (2009). Flocculation behavior of mallow and okra mucilage in treating wastewater, *Desalination*, 249(2), 786-791.
- 8. ASN, A. P. H. (Jan 1999). Standard methods for the examination of water and wastewater, American Public Health Association, Washington.
- 9. Chong, M. (2012). Direct Flocculation Process for Wastewater Treatment in Advances in Water Treatment and Pollution Prevention, Springer Netherlands, 201-230.
- Ghasemi Pirbalouti, A., E. Mahdad, et al. (2013). Effects of drying methods on qualitative and quantitative properties of essential oil of two basil landraces, *Food*

Chemistry, 141(3), 2440-2449.

- Jaya, S. and T. D. Durance (2009). Compressive characteristics of cellular solids produced using vacuummicrowave, freeze, vacuum and hot air dehydration methods, *Journal of Porous Materials*, 16(1), 47-58.
- 12. Lee, C. S., J. Robinson, *et al.* A review on application of flocculants in wastewater treatment, *Process Safety and Environmental Protection*, Article In Press.
- Lee, K. E., N. Morad, et al. (2012). Development, characterization and the application of hybrid materials in coagulation/flocculation of wastewater: A review, Chemical Engineering Journal, 203(0), 370-386.
- Mishra, A., M. Agarwal, et al. (2003). Fenugreek mucilage as a flocculating agent for sewage treatment, Colloid and Polymer Science, 281(2), 164-167.
- 15. Mishra, A. and M. Bajpai (2005). Flocculation behaviour of model textile wastewater treated with a food grade polysaccharide, *Journal of Hazardous Materials*, 118(1–3), 213-217.
- 16. Mishra, A. and M. Bajpai (2006). The flocculation performance of Tamarindus mucilage in relation to removal of vat and direct dyes, *Bioresource Technology*, 97(8), 1055-1059.
- Mishra, A., R. Srinivasan, et al. (2002). Flocculation of Textile Wastewater by Plantago psyllium Mucilage, Macromolecular Materials and Engineering, 287(9), 592-596.
- Mishra, A., A. Yadav, et al. (2004). Fenugreek mucilage for solid removal from tannery effluent, *Reactive and Functional Polymers*, 59(1), 99-104.
- 19. Rahimmalek, M. and S. A. H. Goli (2013). Evaluation of six drying treatments with respect to essential oil yield, composition

and color characteristics of Thymys daenensis subsp. daenensis. Celak leaves, *Industrial Crops and Products*, 42(0), 613-619.

- 20. Ratti, C. (2001). Hot air and freeze-drying of high-value foods: a review, *Journal of Food Engineering*, 49(4), 311-319.
- Renault, F., B. Sancey, et al. (2009). Chitosan for coagulation/flocculation processes – An eco-friendly approach, *European Polymer Journal*, 45(5), 1337-1348.
- Samavati, V. (2013). Polysaccharide extraction from Abelmoschus esculentus: Optimization by response surface methodology, *Carbohydrate Polymers*, 95(1), 588-597.
- 23. Sanjeet Kumar, S. D., Adamou Haougui, Alain Ratnadass, Dov Pasternak and Christophe Kouame (2010). Okra (Abelmoschus spp.) in West and Central Africa: Potential and progress on its improvement, *African Journal of Agricultural Research*, 5, 3590-3598.

- Suopajärvi, T., H. Liimatainen, et al. (2013). Coagulation–flocculation treatment of municipal wastewater based on anionized nanocelluloses, Chemical Engineering Journal, 231(0), 59-67.
- 25. USEPA (September 2012). FWPCA Methods for Chemical Analysis of Water and Wastes BiblioGov, Ohio.
- 26. Wang, J.-P., S.-J. Yuan, et al. (2013). Synthesis, characterization and application of a novel starch-based flocculant with high flocculation and dewatering properties, *Water Research*, 47(8), 2643-2648.
- 27. Yang, Z., H. Yan, *et al.* (2013). Flocculation performance and mechanism of graphene oxide for removal of various contaminants from water, *Water Research*, 47(9), 3037-3046.
- 28. Yang, Z., B. Yuan, et al. (2012). Evaluation of the flocculation performance of carboxymethyl chitosan-graftpolyacrylamide, a novel amphoteric chemically bonded composite flocculant, *Water Research*, 46(1), 107-114.