Valuable Chemicals Derived from Pyrolysis Liquid Products of *Spirulina platensis* Residue

Siti Jamilatun^{1,2}, Budhijanto², Rochmadi², Avido Yuliestyan³, and Arief Budiman^{2,4,*}

¹Department of Chemical Engineering, Faculty of Industrial Technology, Universitas Ahmad Dahlan, Jl. Kapas 9, Yogyakarta 55166, Indonesia

²Department of Chemical Engineering, Faculty of Engineering, Universitas Gadjah Mada, Jl. Grafika 2, Yogyakarta 55281, Indonesia

³Department of Chemical Engineering, Faculty of Industrial Technology, Universitas Pembangunan Nasional "Veteran" Yogyakarta, Jl. SWK 104, Yogyakarta 55283, Indonesia

⁴Center for Energy Studies, Universitas Gadjah Mada, Sekip K1A, Yogyakarta 55281, Indonesia

* Corresponding author:

tel: +62-274-902170 email: abudiman@ugm.ac.id

Received: September 4, 2018 Accepted: November 30, 2018

DOI: 10.22146/ijc.38532

Abstract: With a motto of preserving nature, the use of renewable resources for the fulfillment of human needs has been seen echoing these days. In response, microalgae, a water-living microorganism, is perceived as an interesting alternative due to its easy-tocultivate nature. One of the microalgae, which possess the potential for being the future source of energy, food, and health, is Spirulina plantesis. Aiming to identify valuable chemicals possibly derived from it, catalytic and non-catalytic pyrolysis process of the residue of S. plantesis microalgae has been firstly carried out in a fixed-bed reactor over the various temperature of 300, 400, 500, 550 and 600 °C. The resulting vapor was condensed so that the liquid product consisting of the top product (oil phase) and the bottom product (water phase) can be separated. The composition of each product was then analyzed by Gas Chromatography-Mass Spectrometry (GC-MS). In the oil phase yield, the increase of aliphatic and polyaromatic hydrocarbons (PAHs) and the decrease of the oxygenated have been observed along with the increase of pyrolysis temperature, which might be useful for fuel application. Interestingly, their water phase composition also presents some potential chemicals, able to be used as antioxidants, vitamins and food additives.

Keywords: Spirulina platensis residue; pyrolysis; oil phase; water phase; chemicals

INTRODUCTION

The excessive exploitation of non-renewable resources, i.e., coal, petroleum, natural gas, etc., to fulfill human needs has some serious drawbacks on the environment [1]. Efforts need to be made to reduce the damages by searching alternative to preserve mother nature. In this regard, renewable resources could be seen as an alternative, able to provide materials for the energy [2], food and health industries [3], with fairly less negative consequences to the environment as compared to the non-renewable one. That makes plants and biomasses a very interesting option to be developed further [4-5]. Microalgae, one of the least developed biomasses, has many advantages over the others such as; i) easy to grow and can grow in extreme environments, ii) able to produce 15 to 300 times more oil than other plantation (based on the land used for biodiesel production) [6-7], iii) very short harvest cycles (1-10 days depending on the process) [6], (iv) contain substances for energy, nutrients and drugs [6-9].

Substances in microalgae are in the form of carbohydrates, proteins, lipids and some other chemicals [10]. Among them, some valuable chemicals such as fatty acids (omega 3, DHA, EPA), pigments (carotenoids, antioxidants), and stable biochemical isotopes, are also found. Some metabolites appear to have pharmacological activity: anti-cholesterol, anti-tumor, immunomodulators, antibacterial and antifungal. Thus, microalgae have great potential as a resource for food supplement, cosmetics and public health care [11], as long as the technology to convert microalgae into those useful products is available.

For that purpose, pyrolysis comes as an option of the technology [12-13]. Pyrolysis, processed at a temperature of 300-600 °C and atmospheric pressure, yields the liquid product (bio-oil and water phase), gas and char [14-15]. Its liquid product is also known as liquid smoke, wood vinegar, bio-oil, pyrolysis liquid, pyrolysis oil, bio-crude oil, biofuel oil, pyroligneous tar, pyroligneous tar, pyroligneous acid, wood liquid, and wood oil [16]. Liquid smoke, famous for its ability as antimicrobial and antioxidants, contain aldehydes, carboxylic acid and phenol, for later used as a food preservative [16-17]. Other than that, bio-oils containing aliphatic, aromatic, phenol, aldehydes, ketones, alcohols, PAHs acids, and nitrogenated compounds are suitable for high calorific value fuel [12]. Bio-oil from microalgae differs from lignocellulosic-derived bio-oil since it contains high nitrogenated and low phenolic compounds that originate from the high amount of protein and likely the absence of lignin, respectively. Microalgae suitable for pyrolysis are the one with low lipid content so that such a high quantity of lipid is to be initially extracted [12]. Spirulina platensis is a type of microalgae with lipid (4-9 wt.%), protein (46-63 wt.%) and carbohydrate (8-14 wt.%) content. Such a low quantity of lipid is yet to be removed, hence the lipidfree residue, so-called S. platensis residue (SPR), is then available for pyrolysis [12].

As pyrolysis product is highly dependent on processing condition, this paper aims to investigate the influence of temperature on: i) yield percentage, ii) composition of bio-oil and iii) water phase of liquid product of SPR pyrolysis. Prior to that, the experiment started with the identification of SPR component and heating rate validity of the pyrolysis process. SPR is given catalytic and non-catalytic pyrolysis using a fixed-bed reactor whose performance is tested first by setting the

Table 1. Characteristics of Spirulina platensis residue(SPR) [12]

Component	Spirulina platensis residue
Moisture (wt.%)	9.99
Ash (wt.%)	8.93
Volatiles (wt.%)	68.31
Fixed carbon (wt.%)	12.77
Proximate analysis (wt.%)	
Lipid	0.09
Carbohydrate	25.59
Protein	49.60
Ultimate analysis (wt.%)	
Carbon	41.36
Hydrogen	6.60
Nitrogen	7.17
Oxygen	35.33
Higher heating value (MJ/kg)	18.21

heating rate in the range of 20 °C/min. Pyrolysis has been conducted at a temperature of 300, 400, 500, 550 and 600 °C with the amount of catalysts of 5, 10, 25, 45 and 65 wt.% at atmospheric condition, the liquid product in the form of oil phase and water phase are separated and counted, each of which is tested with GC-MS. The composition of the content in the oil phase and the water phase are grouped according to aliphatic, aromatic, phenol, oxygenated, nitrogenated and hydrocarbon aromatic poly. Water phase, the type of compound with the largest component and its usefulness is identified. This opens opportunities for the use of the water phase in the field of food and health.

EXPERIMENTAL SECTION

Materials

The materials used in this study is *S. platensis* residue (SPR), a by-product of *S. platensis* extraction with methanol and hexane. The Spirulina plantesis iwas obtained from Algae Park UGM. The properties of SPR referring to its proximate, ultimate and higher heating value (HHV) analysis were characterized in TekMIRA testing laboratories, Center for Research and Development of Mineral and Coal Technology, Bandung, where the results are presented in Table 1. Components and quantities in SPR materials determine

the chemicals produced by liquid products from pyrolysis.

Methods

The reactor used in this study is a fixed-bed reactor, of a tubular vessel with ID x L of 40 x 600 (mm) equipped with a heating coil and temperature controller where the setup is shown in Fig. 1.

The reactor consists of two-stacked cylinders with an internal diameter of 40 mm and 2 mm wall thickness, where the upper part is for the sample and the catalyst was placed at the bottom. A fifty (50) g of SPR microalgae with a size of 60-120 mesh was inserted in a fixed-bed reactor, sealed and heated with a coil heater. Initially, the reactor characteristics are tested by observing pyrolysis time and temperature relationship at the selected heating rate range of 20–40 °C/min. to validate and ensure that the reaction has been taken under a similar range of heating condition, as presented in Fig. 2.

The heating rate was maintained constant within the range of 20-40 °C/min, starting from its initial state at a temperature of about 30 °C to the final pyrolysis temperature of 300-600 °C, for both catalytic and noncatalytic process. Then, the temperature was kept constant for about 1 h to ensure optimum pyrolysis at that temperature. As can be observed from Fig. 2, the slope of temperature vs time is yet within the expected value. This would validate that SPR has been subjected to the same processing condition; hence its liquid product composition with respect to temperature can be compared to one another. The resulting vapor products of combustion of SPR was condensed and then collected at the accumulator. The liquid products, a mixture of the oil phase and the water phase, are separated by decantation, for later being compositionally analyzed using GC-MS.

Apart from that, the volume of each product is measured. The total liquid product (oil phase and water phase) is calculated by equation [12]:

$$Y_{Liq} = (W_L / W_M) \times 100 \%$$
 (1)

$$Y_{oil} = (W_{oil} / W_M) \times 100 \%$$
 (2)

$$Y_{water} = (W_{water} / W_M) x 100 \% = Y_L - Y_{oil}$$
 (3)

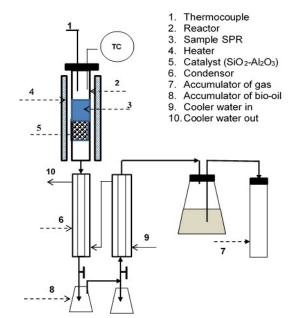
In this case, Y_{Liq} , Y_{water} , and Y_{oil} are the yields of the liquid, water phase, and bio-oil products, respectively.

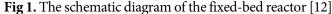
Whereas W_{Liq} , W_M , W_{water} , and W_{oil} are the weight of the liquid, sample microalgae (SPR), a water phase and biooil products, respectively. Provide sufficient detail to allow the work to be reproduced. Methods already published should be indicated by a reference: only relevant modifications should be described.

RESULTS AND DISCUSSION

Effect of Pyrolysis Temperature on Yield of Liquid Product for Non-Catalytic Pyrolysis

The effect of pyrolysis temperature on the oil phase and water phase yield percentage is shown in Fig. 3.





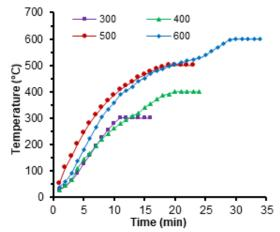


Fig 2. The relationship between time and temperature of the heating

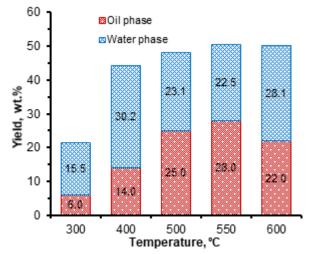


Fig 3. Effect of pyrolysis temperature (°C) on the liquid product (wt.%)

Pyrolysis is the decomposition of organic matter by heating without the presence of oxygen that will produce gas (consisted of condensable and non-condensable gas) and a solid residual char. Through condensation, the liquid product can be condensed from the gas stream, while the remaining non-condensable gas will emerge as a gas product, namely CO, CO₂, CH₄, and H₂. Liquid products, containing the mixture of the oil and the water phase, are perceived increasing with the increase of testing temperature. From Fig. 3, it can be seen that the water phase percentage is seen fluctuate with the highest yield collected at 400 °C. Such phenomenon starts with a sudden increase of yield from 15.5 to 30.2 wt.% from 300 to 400 °C, then drops to 22.50 wt.% at 550 °C and bounce back to 28.12 wt.% at 600 °C. The phenomenon of rising and receding of the water phase yield might be explained in term of one or a combination of the following mechanisms, (i) at a temperature of 400 °C, the dehydration reaction optimally increases the yield of the water phase to the maximum [14], (ii) a gasification reaction that involves water as reagents to form of CO₂, H₂, CO₂ and CH₄ over 400–550 $^{\circ}$ C so that the yield of the water phase drops [18], and (iii) at a temperature of 600 °C, O atom releases from carbohydrate and protein (deoxygenation) joins H in maximum to form H₂O to cause the yield of the water phase increases sharply.

Meanwhile, the oil phase seems to increase with

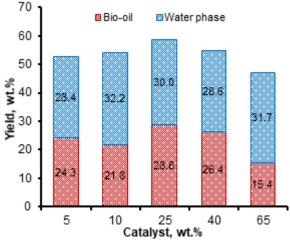


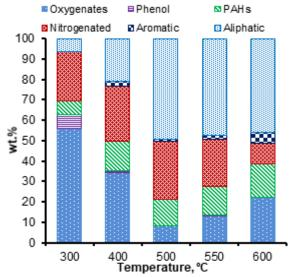
Fig 4. Influence of catalyst weight (wt.%) on liquid product yield (wt.%) at a pyrolysis temperature of 550 °C

temperature up to 550 °C, which would then be considered as optimum temperature prior to decrease. This decrease seems to be the result of the secondary cracking reaction, for instance, the degradation of the oil phase into gas and char [12]. From Fig. 3, it can be seen that the maximum oil phase is at the temperature between 400 and 600 °C, which is influenced by multiple complex reaction upon pyrolysis such as depolymerization, polymerization, fragmentation, and rearrangement which can produce condensable gases such as hydroxyaldehydes, hydroxyketones, carboxylic compounds ring-containing acids, furan/pyran, anhydrosugars, phenolic compounds and oligocellulose polymer oligomeric fragments that condense by condensation into an oil phase [14].

Influence of Catalyst Weight (%) on Pyrolysis Liquid Product at 550 °C

Fig. 3 shows that the optimum temperature to obtain maximum liquid product consisting of oil and water phase is at 550 °C. This temperature is opted for identifying optimum catalyst weight in order to produce maximum oil phase, as presented in Fig. 4.

As can be observed in Fig. 4, pyrolysis at 550 °C combined with the use of 25 wt.% of Silica-alumina catalyst is able to obtain the maximum yield of liquid products that consist of 28.83 wt.% of the oil phase and



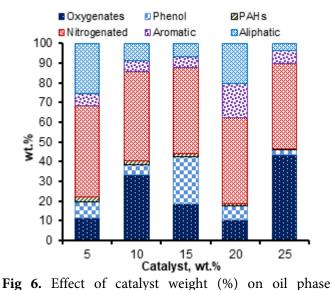


Fig 5. Effect of non-catalytic pyrolysis temperature on oil phase composition

30 wt.% of the water phase. It implies that the use of catalyst activates cracking, decarboxylation, decarbonylation, hydrocracking, hydrodeoxygenation, and hydrogenation process, thus it produces more condensable gas [14], to cause oil and water phase yield increase. However, the use of 65 wt.% catalyst causes the reduction of liquid products with 15.37 and 31.67 wt.%, being oil and water phase respectively. The use excess amount of catalyst may cause more formation of non-condensable gases, and hence its oil phase experience secondary cracking to the gas yield to increase with a lesser quantity of char [15].

Phase Compositions with Respect to the Change in Pyrolysis Temperature and the Amount of Catalyst

Oil phase composition

Characterization of oil phase by grouping based on aliphatic, aromatic, phenol, nitrogenated, oxygenated and polyaromatic hydrocarbon (PAH) compounds at various pyrolysis temperatures from GC-MS test results for noncatalytic pyrolysis is shown in Fig. 5 and for catalytic pyrolysis, at 500 °C is shown in Fig. 6.

From Fig. 5, it can be observed that the increasing pyrolysis temperature would result in the increase of aliphatic and nitrogenated compounds to a certain point prior to decrease. At 500 °C, aliphatic and nitrogenated reach its peak maximum yield of 49.28 and 28.61 wt.%,

composition at 500 °C

respectively. Such increase in aliphatic below 500 °C is estimated due to fragmentation reaction of large complexes into straight-chain molecules and compounds. Similarly, nitrogenated also experience severe fragmentation at such temperature. As opposed to that, a peak minimum is observed for oxygenating, having a yield of only 8.2 from its initial percentage of 56.16 wt.% at 300 °C. Such decrease seems to be caused by a dehydration reaction, the breakage of hydroxide bonding. PAH, within the tested temperature, presents an increasing trend with the highest yield obtained at 600 °C which is possibly due to the depolymerization reaction. Meanwhile, aromatics and phenol, found in fairly small quantity, does not seem to be significantly influenced by temperature changing. Simultaneous reactions of dehydration, depolymerization, polymerization, fragmentation and rearrangement in pyrolysis, are thought to be responsible for their yield changes over temperature [14]. Based on this result, the oil phase shows a poor quality for being used as fuel due to fairly high oxygenated and nitrogenated compounds to possibly cause corrosion on the machine. If this oil phase is yet to use, the temperature of 500 or 600 °C might be selected as the pyrolysis temperature considering the fact that oxygenated and nitrogenated are at the lowest point. Alternatively, catalytic pyrolysis might be proposed to improve the reduction of these compounds.

Fig. 6 presents the oil phase compositions based on their functional groups as a function of catalyst weight. The optimum amount of catalyst to produce maximum aliphatic of 25.49 wt.% is 5 wt.%, with a low quantity of oxygenating of 11.51 wt.%. In the use of a catalyst 20%, the aliphatic, oxygenated and aromatic compounds are produced respectively at about 20, 10.5, and 18 wt.%, of which aromatic is at its maximum percentage. The aim of using zeolite is to provide the acid site where the reaction is promoted to occurs. The more catalysts used, the faster the decomposition. Pyrolysis itself is a very complex process where many reactions occurs simultaneously. The use of zeolite catalyst with silica-alumina ratio of 1.67 may promote cracking that produce high enough aliphatic compounds and simultaneously activate deoxygenation that cause sufficiently low oxygenated compounds, particularly in the use of 5 and 20 wt.% of catalyst [14] This might be due to cracking of the complex compound into the simple compound, which are decarboxylation, decarbonylation, hydrocracking, hydrodeoxygenation, and hydrogenation process. These simple compounds include acid, ketones, aldehyde and alcohol with oxygen group. It is to note that bio-oil with good quality should contain a high amount of aliphatic with low oxygenated quantity, so that corrosion (due to high oxygenated level) might be avoided inside vehicle machine [12].

However, the nitrogenate content for all percent catalyst tested is very high due to the high amount of protein the SPR sample (49.6 wt.%). The successful effort to decrease nitrogenate compounds from 5.37 to 1.29 wt.% has been reported by Shakya et al. [19] on catalytic upgrading of bio-oil from Nannochloropsis sp., by using hydrothermal liquefaction technique with the noble catalyst of Ru/C and Pt/C.

Water phase composition

By GC-MS the constituent components of the water phase can be analyzed. The result of water phase composition for catalytic and non-catalytic pyrolysis is presented as one since the grouping of the functional group appears to be fairly similar. The grouping of water phase composition into acid, alcohols, ketones, aldehyde,

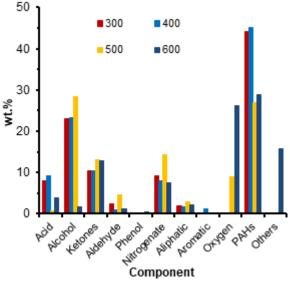


Fig 7. Effect of pyrolysis and non-catalytic pyrolysis temperature on water phase composition

phenol, nitrogenated, aliphatic, aromatic, oxygen and PAHs could be seen in Fig. 7. As observed, the highest quantity found in the water phase of SPR pyrolysis is polyaromatic hydrocarbons with a percentage between 26.93 and 45.18 wt.%. This is followed by alcohol with 1.58–23.30 wt.%. Carbonyl group, referring to ketones and aldehyde, and nitrogenated are in the range of 10.46–13.02 and 7.47–14.31 wt.%, respectively. Other than that, the remaining grouping appears with low quantity below 10 wt.%. With such component, it seems that the water phase has potential as a food additive such as acid, carbonyl and phenol, and as a food preservative and flavoring agent [20].

According to Lingback et al. [16], four components, of phenol, acid, carbonyl, and formaldehyde, are to perceive closely for the application of flavor, colors, antibacterial and texture resistance. These results show that carbonyls (ketones and aldehyde) appears fairly sufficient with the percentage between 13.47 and 17.69 wt.% to be applied for coloring agent. Unfortunately, acid and phenol are in low quantity for being used as a flavoring agent, shelf (anti-bacterial), and preservative [13], when combined with the carbonyl. Despite, at a temperature of 300 and 400 °C, the acid might be considered quite high for afterward be used in such an application with 8 and 9 wt.%, respectively. Besides, at all

708

No	Component	Formula	nula Wt. %				Lagger
			300 °C	400 °C	500 °C	600 °C	Usages
1	2-Isobutyl-4,4-dimethyl-1,3-dioxane	$C_{10}H_{20}O_2$	22.51	21.30	0.23	-	Food additives Flavoring
							Agents [3]
2	Methanesulfonic acid, pentyl ester	$C_6H_{14}O_3S$	3.61	4.15	-	-	Chemical industry [6]
	(CAS) N-Pentyl Methanesulfonate						
3	8'-Apo.betacaroten-8'-al	$C_{30}H_{40}O$	4.77	4.01	2.82	4.22	Precursors of vitamin A,
							prevention of cancer, reduce
							the stroke risk, gives analgesic
							and anti-inflammatory effects
4	trong Corronhyllong	СЧ	39.20	38.48	16.12	10.76	on the body [20-21] Anti-inflammatory properties,
4	trans-Caryophyllene	$C_{15}H_{24}$	39.20	30.40	10.12	10.76	local anesthesia and antifungal
5	4-dimethylaminobut-2-yn-1-ol	C ₆ H ₁₁ NO	4.99	5.7	0.77	2.13	Chemical industry [12]
6	alphaD-Mannopyranoside, methyl		2.40	-	24.82	-	Pharmaceutical industry [11]
-	3,6-anhydro- (CAS) Methyl 3,6-	07-12-5					
	AnhydroAaphaD-						
	Mannopyranoside						
7	Inosine (CAS) Ino	$C_{10}H_{12}N_4O_5$	2.30	1.02	5.11	-	Treat stroke patients to restore
							nerve function [11]
8	Benzo[g]pteridine-2,4(3H,10H)-	$C_{12}H_{10}N_4O_3$	3.30	1.02	3.38	9.52	Potential as an anti-cancer [11]
	dione, 8-hydroxy-7,10-dimethyl-						
	(CAS) 8-Hydroxy-7,10-Dimethyl-						
	Isoalloxazine						
9	2-Isononenal (CAS) Branched	$C_9H_{16}O$	3.40	0.79	4.67	15.95	Food and pharmaceutical
	Chain 2-Nonenal						industries [11]
10	Methyl tricyclo[6.2.1.0(2,7)]undeca-	$C_{13}H_{16}O_2$		1.32	0.25	5.06	Chemical industry [6]
	2(7),4-diene-4-carboxylate						

 Table 2. Valuable chemicals found in the water phase obtained from catalytic and noncatalytic pyrolysis

pyrolysis temperatures, nitrogenated content is found fairly high which is likely to be used as an additive for protein intake in preserved foods. On the other hand, the higher the pyrolysis temperature, the higher the PAHs content, from 10.53 wt.% at 300 °C to 30.39 wt.% at 600 °C. PAHs content can be removed by using activated charcoal.

From Fig. 7, further investigations on the GC-MS result of the water phase results in the identifications of some valuable chemicals, as presented in Table 2. The influence of temperature, at this stage, is not part of the concern, as would rather be used to present the types of chemicals obtained at a different temperature. As can be observed, the largest component of the water phase is trans-caryophyllene (10.76–38.48 wt.%). Interestingly,

this chemical, referring to Suna et al. [20], could be used as an anti-inflammatory, local anesthetic and antifungal properties [18]. In addition, Benzo [g] pteridine-2,4 (3H,10H) -dione, 8-hydroxy-7,10-dimethyl- (CAS) 8-Hydroxy-7,10-Dimethyl-Isoalloxazine, which is in the range of 1.02–9.52 wt.%, might be applicable as an anticancer [20]. While, 8'-Apo.beta.-carotene-8'-al might presents several benefits, such as for a precursor of vitamin A, cancer prevention, reducing the risk of stroke, giving analgesic and anti-inflammatory effects to the body [21-23]. Other remaining valuable chemicals and its uses are to be found in Table 2. If desired, it would be very useful to merge information obtained in Fig. 7 and Table 2.

CONCLUSION

Catalytic and non-catalytic pyrolysis was done in a fixed-bed reactor at a temperature of 300–600 °C that yields gas, liquid and char products. Of those, liquid products, consisting of the oil phase and the water phase is of interests for further investigation. The yield of the oil phase is found maximum at 550 °C (28 wt.%), while the water phase is at 400 °C (30.2 wt.%) for non-catalytic pyrolysis. Besides, the catalytic pyrolysis at 550 °C produces maximum oil phase yield of 28.83 wt.% at the optimum use of 25 wt.% of the catalyst. As for the water phase, the maximum of 32.22 wt.% appears to be at the use of 10 wt.% of the catalyst.

The oil phase pyrolysis product appears to contain aliphatic, phenol, aromatic, polyaromatic hydrocarbon, oxygenated and nitrogenated. The first four compounds could be useful as fuel, while for the same application, the last two compounds might present adverse effects on the engine concerning corrosion issue. Interestingly, with an increase in temperature, the quality of the oil phase can be improved presenting higher aliphatic and PAHs, but fairly lower oxygenated and nitrogenated. The use of catalysts at 5 and 20 wt.% can produce quite a high amount of aromatic compound and rather reduce significantly the oxygenated compounds at the oil phase.

Based on the GC-MS result, water phase of SPR catalytic and non-catalytic pyrolysis contains many useful chemical compounds for food and pharmaceutical applications. For instance, study suggests that 8'-Apo.beta.-carotene-8'-al is beneficial for the prevention of cancer, reducing the risk of stroke, providing analgesic and anti-inflammatory effects on the body and as a precursor of vitamin A.

ACKNOWLEDGMENTS

The author is very grateful for the funding support from the Ministry of Research, Technology, and Higher Education, Republic of Indonesia. We also gratefully acknowledge the partial funding from USAID through the SHERA program-Centre for Development of Sustainable Region (CDSR).

REFERENCES

- Setyawan, M., Budiman, A., Mulyono, P., and Sutijan, 2018, Optimum extraction of algae-oil from microalgae using hydrodynamic cavitation, *Int. J. Renewable Energy Res.*, 8 (1), 451–458.
- [2] Anggorowati, H., Jamilatun, S., Cahyono, R.B., and Budiman, A., 2018, Effect of hydrochloric acid concentration on the conversion of sugarcane bagasse to levulinic acid, *IOP Conf. Ser. Mater. Sci. Eng.*, 299, 12092.
- [3] Ledesma, E., Rendueles, M., and Díaz, M., 2016, Contamination of meat products during smoking by polycyclic aromatic hydrocarbons: Processes and prevention, *Food Control*, 60, 64–87.
- [4] Juwono, H., Triyono, T., Sutarno, S., Wahyuni, E.T., Ulfin, I., and Kurniawan, F., 2017, Production of biodiesel from seed oil of Nyamplung (*Calophyllum inophyllum*) by Al-MCM-41 and its performance in diesel engine, *Indones. J. Chem.*, 17 (2), 316–321.
- [5] Huang, F., Tahmasebi, A., Maliutina, K., and Yu, J., 2017, Formation of nitrogen-containing compounds during microwave pyrolysis of microalgae: Product distribution and reaction pathways, *Bioresour. Technol.*, 245, 1067–1074.
- [6] Vanthoor-Koopmans, M., Wijffels, R.H., Barbosa, M.J., and Eppink, M.H.M., 2013, Biorefinery of microalgae for food and fuel, *Bioresour. Technol.*, 135, 142–149.
- [7] Dragone, G., Fernandes, B., Vicente, A.A., and Teixeira, J.A., 2010, "Third Generation Biofuels from Microalgae" in *Current Research, Technology* and Education Topics in Applied Microbiology and Microbial Biotechnology, Eds., Méndez-Vilas, A., Formatex Research Center, Badajoz, 1355–1366.
- [8] Sudibyo, H., Pradana, Y.S., Samudra, T.T., Budiman, A., Indarto, and Suyono, E.A., 2017, Study of cultivation under different colors of light and growth kinetic study of *Chlorella zofingiensis* Dönz for biofuel production, *Energy Procedia*, 105, 270–276.

- [9] Sudibyo, H., Purwanti, Y., Pradana, Y. S., Samudra, T.T., Budiman, A., and Suyono, E.A., 2018, Modification of growth medium of mixed-culture species of microalgae isolated from Southern Java coastal region, *MATEC Web Conf.*, 154, 01001.
- [10] Pradana, Y.S., Azmi, F.A., Masruri, W., and Hartono, M., 2018, Biodiesel production from wet *Spirulina* sp. by one-step extraction-transesterification, *MATEC Web Conf.*, 156, 03009.
- [11] de Jesus Raposo, M.F., de Morais, R.M.S.C., and de Morais, A.M.M.B., 2013, Health applications of bioactive compounds from marine microalgae, *Life Sci.*, 93 (15), 479–486.
- [12] Jamilatun, S., Budiman, A., Budhijanto, and Rochmadi, 2017, Non-catalytic slow pyrolysis of *Spirulina platensis* residue for production of liquid biofuel, *Int. J. Renewable Energy Res.*, 7 (4), 1901–1908.
- [13] Attia, A.A.M., Shouman, M.A.H., Khedr, S.A.A., and Hassan, N.A., 2018, Fixed-bed column studies for the removal of Congo red using *Simmondsia chinesis* (jojoba) and coated with chitosan, *Indones. J. Chem.*, 18 (2), 294–305.
- [14] Dickerson, T., and Soria, J., 2013, Catalytic fast pyrolysis: A review, *Energies*, 6 (1), 514–538.
- [15] Sunarno, Rochmadi, Mulyono, P., Aziz, M., and Budiman, A., 2018, Kinetic study of catalytic cracking of bio-oil over silica-alumina catalyst, *BioResources*, 13 (1), 1917–1929.
- [16] Lingbeck, J.M., Cordero, P., O'Bryan, C.A., Johnson, M.G., Ricke, S.C., and Crandall, P.G., 2014, Functionality of liquid smoke as an all-natural antimicrobial in food preservation, *Meat Sci.*, 97 (2), 197–206.
- [17] Saloko, S., Darmadji, P., Setiaji, B., and Pranoto, Y., 2014, Antioxidative and antimicrobial activities of liquid smoke nanocapsules using chitosan and

maltodextrin and its application on tuna fish preservation, *Food Biosci.*, 7, 71–79.

- [18] Sanchez-Silva, L., López-González, D., Garcia-Minguillan, A.M., and Valverde, J.L., 2013, Pyrolysis, combustion and gasification characteristics of *Nannochloropsis gaditana* microalgae, *Bioresour. Technol.*, 130, 321–331.
- [19] Shakya, R., Adhikari, S., Mahadevan, R., Hassan, E.B., and Dempster, T.A., 2018, Catalytic upgrading of bio-oil produced from hydrothermal liquefaction of *Nannochloropsis* sp., *Bioresour. Technol.*, 252, 28–36.
- [20] Enzing, C., Ploeg, M., Barbosa, M.J., and Sijtsma, L., 2014, Microalgae-Based Products for the Food and Feed Sector: An Outlook for Europe, IPTS Institute for Prospective Technological Studies, JRC, Seville, Spain.
- [21] Sun, Y.Y., Zhou, W.J., Wang, H., Guo, G.L., Su, Z.X., and Pu, Y.F., 2018, Antialgal compounds with antialgal activity against the common red tide microalgae from a green algae *Ulva pertusa*, *Ecotoxicol. Environ. Saf.*, 157, 61–66.
- [22] Galdino, P.M., Nascimento, M.V.M., Florentino, I.F., Lino, R.C., Fajemiroye, J.O., Chaibub, B.A., de Paula, J.R., de Lima, T.C. M., and Costa, E.A., 2012, The anxiolytic-like effect of an essential oil derived from *Spiranthera odoratissima* A. St. Hil. leaves and its major component, β-caryophyllene, in male mice, *Prog. Neuro-Psychopharmacol. Biol. Psychiatry*, 38 (2), 276–284.
- [23] Jerez-Martel, I., García-Poza, S., Rodríguez-Martel, G., Rico, M., Afonso-Olivares, C., and Gómez-Pinchetti, J.L., 2017, Phenolic profile and antioxidant activity of crude extracts from microalgae and cyanobacteria strains, *J. Food Qual.*, 2017, 2924508.