# Evaluation of Influencing Factors and Technological Processes for the Production of Orange Essential Oil (*Citrus sinensis*) on Equipment Semi-industrial Distillation

Tran Thien Hien<sup>1,2\*</sup>, Hoang Quang Binh<sup>1,2</sup>, Huynh Bao Long<sup>3</sup>, and Xuan Tien Le<sup>4,5</sup>

<sup>1</sup>Institute of Environmental Technology and Sustainable Development, Nguyen Tat Thanh University, Ho Chi Minh City 700000, Vietnam

<sup>2</sup>Faculty of Food and Environmental Engineering, Nguyen Tat Thanh University, Ho Chi Minh City 700000, Vietnam
 <sup>3</sup>Faculty of Chemical Engineering, Ho Chi Minh City University of Food Industry, Ho Chi Minh City 700000, Vietnam
 <sup>4</sup>Faculty of Chemical Engineering, Ho Chi Minh City University of Technology, Ho Chi Minh City 700000, Vietnam
 <sup>5</sup>Vietnam National University Ho Chi Minh City, Ho Chi Minh City 700000, Vietnam

#### \* Corresponding author:

tel: +84-375643345 email: hientt@ntt.edu.vn

Received: November 15, 2021 Accepted: February 17, 2022

DOI: 10.22146/ijc.70467

**Abstract:** In recent years, essential oils extracted from different plant species have become increasingly popular in the production of pharmaceuticals, cosmetics, and foods. The essential oil from orange (Citrus sinensis) is important in large-scale applications due to its antibacterial, antioxidant activities, and pleasant aroma. In this study, factors affecting the production of orange essential oil on a distillation device with an operating capacity of 50 L/batch, including the ratio of material to water, temperature, and time distillation, have been surveyed. Through the survey, it was found that the raw materials were pureed, the materials: water ratio was 1:3 g/g, the water heating temperature was 130 °C, and the distillation time was 140 min. The yield of the essential oil was 1.8 mL/g with compounds limonene accounting for 98%,  $\alpha$ -Pinene (0.655–0.734%), and  $\beta$ -Pinene (1.114 and 1.163%) by the GC-MS method. The review also found that the hydrodistillation equipment was designed to be suitable for the semi-industrial scales of orange essential oil due to its stable yield and volatile compounds contained in the essential oil.

Keywords: Citrus sinensis; hydrodistillation; limonene; essential oil

## INTRODUCTION

Aromatic substances in general or essential oils have been associated with human life and civilization for thousands of years. Essential oils are the very small, quintessential, most concentrated drops of herbs. Sometimes it's just aromatic molecules formed through regulatory functions in the stems of plants that make them attractive, seduce, bring vitality, freshness, and bring richness to life [1-3]. It is a mixture of soluble organic substances with a characteristic odor. Essential oils are widely used in the cosmetic industry, especially in the production of various perfumes [4], shower gels, hair creams, shampoos [5], as a component of disinfectants in pharmaceuticals [6], and as pesticides in the field of insecticides from natural substances [7-8]. Phenolic constituents, which are present in essential oils, are known to have antibacterial activity, and some are generally recognized as safe substances [9-11]. Therefore, it is used to prevent the growth of bacteria and contaminants in food [6,12-13].

In recent years, the use of herbs in production in many fields has become more and more popular. Various studies illustrate the activities and effectiveness of compounds derived from medicinal plants. Orange tree (*Citrus sinensis*) is grown mainly in different Asian countries such as Vietnam and Thailand. Orange fruits have great potential for scientific research due to the presence of a large number of bioactive compounds with antibacterial and antioxidant activities [14-17]. Previous research showed that there are different compounds obtained from orange peels essential oil, such as limonene (main compound accounting for over 70%), myrcene, terpinolene, etc., which are among the important components of oranges, help prevent carcinogenic, antibacterial, and aromatherapy properties in physiotherapy [12,18-19]. Orange essential oil (OEO) has an important role in aromatherapy and cosmetic applications due to its antibacterial activities. The quality of OEO was evaluated based on the analytical method GC-MS. Among the extraction methods of essential oils, the hydrodistillation method has been widely used, especially for commercial production, because of its low cost, ease of operation, and efficient recovery stable, the high-quality essential oil obtained [4,20-21].

In Vietnam, the value of orange raw materials changes with great variability from time to time, thus making the value of this product unstable and making life difficult for farmers. Enhancing the economic value of agricultural products is of interest, and the production of essential oils from these agricultural products is a promising option that can enhance the value of these agricultural products. Studies on hydrodistillation methods as well as optimization of technological parameters to recover essential oil from orange peel have been carried out for a long time. However, most of the studies have been done in flasks, at the laboratory scale, with few published studies on the semi-industrial or industrial scale. It's a long way from laboratory-scale research to industrial-scale application. Differences in production scale will significantly affect the yield and quality of essential oils. Pilot-scale studies are needed to make it easy to apply in practice.

The purpose of this study is to investigate the influencing factors and technological process of producing OEO (*Citrus sinensis*) by a 50-L hydrodistillation device. Specifically, surveying the conditions affecting the content of OEO (ratio of water/material, temperature, distillation time); evaluating the chemical composition of the optimized essential oil sample, and the performance of a 50-L hydrodistillation device.

# EXPERIMENTAL SECTION

#### Materials

This study was conducted on the subject of oranges

(*Citrus sinensis*) in Hau Giang province (9° 45'52" N 105° 38'25" E) harvested in July 2021. Oranges purchased must be fresh, not damaged, have the characteristic green color of oranges, no strange smell. In addition, sodium sulfate (Na<sub>2</sub>SO<sub>4</sub>, Sigma Aldrich) was used for the anhydrous process of the essential oil after it was obtained.

#### Instrumentation

Equipment used in the study includes a distillation device with a volume of 50 L (diameter = 300 mm, thickness = 3 mm, height = 650 mm) heated by thermal oil (140–160 °C), imported capacity raw material from 20 to 25 kg/batch (Fig. 1). The equipment is made of stainless steel and inox 304. In addition, the unit is equipped with a horizontal beam tube condensing system cooled by water, a condensate recovery device, temperature control and sensing system, and pressure gauge.

# Procedure

#### Hydrodistillation

After being harvested, the oranges are pre-treated, damaged materials removed, and peeled and flesh separated. The peels were grounded into small pieces and put into the material tank of the device 50 L. The amount of water was added in accordance with each experiment and put into the distillation system at a ratio of 1:2–1:5 (g/g). The heating temperature is at 120–150 °C,



Fig 1. Hydrodistillation equipment 50 L/batch

and the distillation time was calculated from the moment the first drop of liquid appears until the amount of essential oil remains constant. After the essential oil extraction process, a mixture of water and essential oil was obtained after passing through the condenser to recover the essential oil. Then, Na<sub>2</sub>SO<sub>4</sub> salt was added to remove the water content in the essential oil. After the water removal process, pure essential oil was obtained.

The yield of essential oil in orange peel is determined as in Eq. (1):

$$Y\left(\frac{mL}{g}\right) = \frac{V}{m} \times 100\%$$
(1)

where V: volume of obtained essential oil (mL), m: weight of fresh orange peel (g)

# Analysis of compounds by Gas Chromatography-Mass Spectrometry (GC-MS)

The chemical composition of the essential oils was determined by GC-MS analysis using the Agilent 6890 N GC instrument in combination with an inert HP5-MS and MS 5973 column. Head column pressure is 9.3 psi. Twenty-five  $\mu$ L of essential oils were added with 1 mL of *n*-hexane and dehydrated with Na<sub>2</sub>SO<sub>4</sub>. The flow rate is constant at 1 mL/min. Nozzle temperature is 250 °C, and the division rate is 30. Heating program for samples: 50 °C is held for 2 min, increase 2 °C/min to 80 °C, continues to increase 5 °C/min to 150 °C, keep increasing at 10 °C/min to 200 °C, increase 20 °C/min to 300 °C, and hold for 5 min.

#### Statistical analysis

Each experimental data was presented as mean  $\pm$  standard deviation in three replicates. Statistical analysis was carried out by using SPSS software (SPSS Inc, Chicago, USA). The analysis of variance (ANOVA) and Tukey HSD analysis were used to compare the significant difference among analyzed groups at the significant level of 5%.

# RESULTS AND DISCUSSION

# Conditions Affecting the Yield of the Orange Essential Oil (OEO)

#### The influence of the raw materials and water ratio

During the hydrodistillation process, at the boiling point, the essential oils in the plant cells diffuse out to the surface of the material and are carried away by the steam. At the same time, water enters the material in the opposite direction, and the oil continues to be entrained in the water. The process continues until the essential oil in the tissues is completely drained out. Therefore, determining the percentage of water in the raw material is necessary for the extraction process to achieve maximum yield. Experiments were carried out on twoweight scales of orange peels material, 3 kg and 5 kg. The results presented in Fig. 2(a-b) show that when increasing the ratio of raw materials and water, the yield of the obtained essential oil tends to increase to a certain value, and then this yield decreases. Accordingly, at the ratio of 1:2 (g/g), the low amount of essential oil obtained is due to the insufficient amount of water needed to dissolve the colloidal film surrounding the essential oil bag. This leaves a large amount of residual essential oil in the material, reducing the efficiency of the essential oil distillation process. On the other hand, at a higher ratio of 1:5 (g/g), the amount of essential oil obtained is not high because excess water can dissolve or form an oil emulsion and oil loss in the tube collection, reducing the efficiency of the hydrodistillation process. In practical terms, the large volume of water also leads to longer distillation times and higher operating costs. Therefore, the highest yield of essential oil was obtained at 1.63 (mL/g) with a ratio of material:water of 1:3 (g/g). This ratio is also consistent with previous studies on the distillation of Citrus essential oils, such as Tran et al. [13] on the distillation of Citrus latifolia essential oil; or by Ngo et al. [22] on the distillation of Citrus aurantifolia essential oil.

For the 5 kg weight, the yield of orange oil obtained on the 50 L/batch device did not change significantly compared to the 3 kg weight. Accordingly, the ratio of 1:3 (g/g) still gave the highest yield, accounting for 1.67 (mL/g), followed by the ratio of 1:2 (1.5 mL/g), 1:4 (1.54 mL/g), and 1:5 (1.44 mL/g). Therefore, through the survey results, it was found that with 3 kg and 5 kg of input materials, there was no significant change in the efficiency, and the optimal ratio was still chosen as 1:3 (g/g).

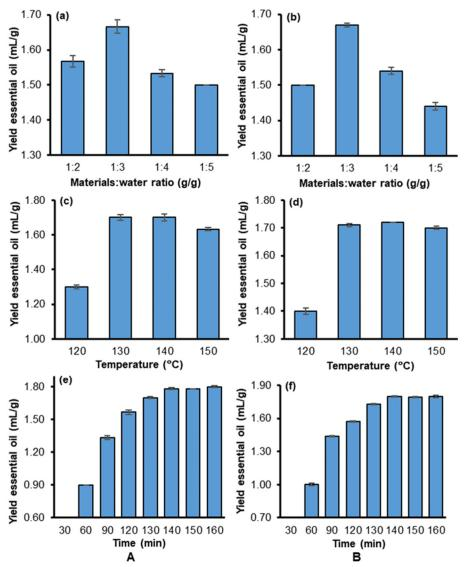


Fig 2. Factors affecting the hydrodistillation of orange essential oil on a 50L/batch device (A. 3kg scales, B. 5kg scales)

## The influence of hydrodistillation temperature

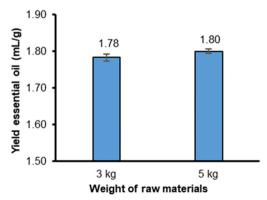
One of the main factors affecting the hydrodistillation process is temperature. Fig. 2(c-d) was presented the surveying temperature conditions from 120 to 150 °C, which is consistent with many previous studies on optimizing the extraction process of Citrus essential oils such as Tran et al. [13], Ngo et al. [22], and Phat et al. [23]. The results from Fig. 2(b) show that high temperature leads to better oil yield, but only to a certain point. When the temperature exceeds the optimum point, the yield will decrease afterward. Specifically, in both 3 kg and 5 kg materials, the yield of essential oil increased from 1.3 to 1.63 mL/g (3 kg of material). It increased from 1.4 to 1.7 mL/g (5 kg of material) when the temperature was increased from 120 to 140 °C. However, when analyzing each temperature, at 130 °C, the oil yield reached the highest value of 1.7 mL/g (3 kg) and 1.71 mL/g (5 kg). In contrast, at the temperature of 140–150 °C, the yield of essential oil decreased, accounting for 1.63 and 1.72 mL/g. This can be explained because the high temperature makes the heat transfer and mass transfer from the outside to the material faster due to the weakening of the surface tension and the viscosity of the water. On the other hand, at too high temperature, there are also some limitations. Some components of essential oils are sensitive to decomposition temperature, adversely affecting extraction efficiency, essential oil quality, and production cost due to when the high temperature will increase energy consumption. Comparing the difference between 3 kg and 5 kg materials/batch, there is no significant change, and the efficiency is 1.7–1.71 mL/g, still highest at 130 °C. Therefore, the temperature chosen for that period is 130 °C.

#### The influence of hydrodistillation time

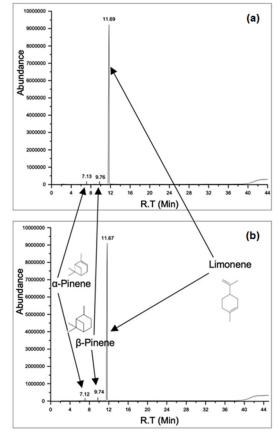
Extraction time is the third factor affecting the hydrodistillation of orange essential oil. The long enough time for water to diffuse the essential oil from the raw materials into the environment increased the yield of essential oils. In contrast, water exposed to heat for a long time generates heat and high pressure, which can degrade the yield of essential oil due to heat-sensitive compounds in essential oils, thermal decomposition, energy consumption, and cost manufacturing. Fig. 2(e-f) shows that the effect of time on the yield of essential oils tends to increase with increasing time from 30 to 60 min. This trend is true for both 3 kg and 5 kg scales. The highest yield of the 3 kg scale was 1.78 mL/g, while the 5 kg scale was 1.8 mL/g at 140 min. Therefore, to optimize the time factor of hydrodistillation of orange essential oil, 140 min is the extraction time selected to bring the highest efficiency.

# Assessment of the Chemical Composition of Optimized OEO Samples

The factors affecting the hydrodistillation process of orange essential oil on equipment with a capacity of 50 L/batch after optimal investigation include: the size of the peels to be grounded, the materials and water ratio is 1:3 (g/g),hydrodistillation temperature of 130 °C, hydrodistillation time of 140 min with yields reaching 1.78 mL/g (3 kg scales) and 1.8 mL/g (5 kg scales). After running under optimal conditions to obtain essential oil, this essential oil was anhydrous with Na<sub>2</sub>SO<sub>4</sub> and evaluated for chemical composition by the GC-MS method. Analytical results are presented in Table 1, Fig. 3, and Fig. 4. In this study, the essential oil of orange was analyzed and found to have 3 components, with limonene compound as the main component accounting for very high content of 98%, then  $\beta$ -Pinene (1.143 and 1.193%), and  $\alpha$ -Pinene (0.720–0.785%). When comparing the analytical results between the 3 kg and 5 kg samples, there was no difference in the composition of the compounds, although there was no significant change in the content. This can also be explained by the fact that the essential oils are made from the same raw materials,



**Fig 3.** Comparison of the yield of essential oils obtained between 3 kg and 5 kg



**Fig 4.** GC-MS spectrum of the composition of OEO (a) 3 kg scales (b) 5kg scales)

Peak	R.T	Name	Molecular	Structure	Content (%)		
Peak	(min)	compounds	formula	formula	3 kg scales	5 kg scales	
1	7.125	a-Pinene	$C_{10}H_{16}$		0.785	0.720	
2	9.760	β-Pinene	$C_{10}H_{16}$		1.143	1.193	
3	11.695	Limonene	$C_{10}H_{16}$		98.072	98.087	

**Table 1.** Composition and content of compounds in orange essential oil

the same time of harvest, the same methods, conditions, and distillation equipment.

In addition, in Table 2–6, the content of volatile compounds in orange essential oil is compared in this study with essential oils of the Citrus family such as orange, lemon, grapefruit, and sweet mandarin. In these tables, only the content of compounds contained in this study is compared with other studies in many countries at different harvest times. In general, essential oils hydrodistillation from the fresh peels of Citrus trees often have limonene as the main compound, accounting for the highest content (over 70%). In addition, it can be seen that the Limonene compounds in Table 2–6 in different studies have the highest concentration in oranges (most of which account for more than 80% of the remaining compounds) compared with other types of citrus fruits.

Specifically, in Table 2, a comparison of the same species of *Citrus sinensis* shows that the Limonene compound accounts for a high content from 61.08 to 95.54%, followed by  $\beta$ -pinene accounted for from 0.25 to 5.45%, and  $\alpha$ -pinene accounted for range from 0.3 to 5.98%. However, it is easy to see that the content of the main compound Limonene in this study is considered to be the highest compared to the cited studies. This is also understandable because the quality of the essential oil depends a lot on the changing factors such as the growing conditions of the orange trees, the harvesting conditions of the fruits, and the factors affecting the distillation method [24-25]. This was even more pronounced when

the cultivars were changed by comparing the concentrations of compounds in the essential oils of orange (*Citrus sinensis*) and orange (*Citrus aurantium*). Results from Table 3 showed that limonene remained the main compound. However, the content is still lower than that of the essential oil distilled from orange peel (*Citrus sinensis*).

On the other hand, the study also compared the content of compounds in orange (*Citrus sinensis*) and lemon (*Citrus limon*) essential oils, with other lemon essential oils, with grapefruit (*Citrus paradisi*) and mandarin (*Citrus reticulate*), as shown in Table 4, 5 and 6. The results show that limonene is still the main compound, although there are many significant changes in some studies. That changes in the study of Kaskoos [1], Gomes et al. [41], Atti-Santos et al. [20], Smeriglio et al. [46], Sreepian et al. [47] when the content of the main compound Limonene accounted for less than 50% in the essential oils of *Citrus paradisi* peels and *Citrus reticulate* peels, the main compounds in these peels all account for high content of over 80%.

Therefore, the main compound present in orange essential oil in Vietnam in this study is limonene, accounting for more than 98%, higher than in previous studies. This also helps other studies to show that oranges contain high amount of limonene, which has good fragrance, antibacterial and antioxidant properties in food, cosmetics, and pharmaceutical products [26-27].

		Citrus sinensis											
	In this	2006	2009	2012	2017	2017	2019	2020	2020	2020	2020	2020	2021
	study	[28]	[29]	[30]	[17]	[31]	[32]	[15]	[14]	[33]	[34]	[35]	[36]
	Vietnam	Pakistan	India	Tunisia	Nigeria	Turkey	China	Iran	South Africa	Algeria	Turkey	Egypt	China
a-Pinene	0.785	0.84-1.26	0.291-0.390	0.07-0.44	0.7	0.9	5.98	1.85	0.9	0.53	0.32	0.3-1.4	0.33
β-Pinene	1.143	5.45	3.043-3.443	0.97 - 1.80	2.7	0.05	-	-	-	0.25	-	-	1.9
Limonene	98.072	61.08 -76.2	35.060-76.68	81.52-86.43	92.14	92.01-93.32	90.75	71.54	80.5	95.54	88.90	74.5-82.1	88.25

Table 2. Comparison of compounds in orange essential oil (Citrus sinensis)

Table 3. Comparison of compounds in the essential oils of orange (Citrus sinensis) and orange (Citrus aurantium)

	Citrus aurantium									
	In this	2016	2018	2019	2019	2021				
	study	[37]	[18]	[5]	[38]	[10]				
	Vietnam	Iran	Croatia	Bulgaria	Iran	Turkey				
a-Pinene	0.785	0.30	0.8	1.29	1.32	-				
β-Pinene	1.143	0.65	0.8	0.07	0.97	0.26-0.28				
Limonene	98.072	94.81	91.1	85.22	85.49	72.51-95.70				

Table 4. Comparison of compounds in orange (Citrus sinensis) and lemon (Citrus limon) essential oils

	Citrus limon									
	In this study.	2006	2010	2012	2019	2019	2020	2020	2021	
	In this study	[27]	[39]	[30]	[1]	[3]	[40]	[41]	[42]	
	Vietnam	Pakistan	Korea	Tunisia	Iraq	Sardegna	India	Brazil	Bulgaria	
a-Pinene	0.785	2.63	2.6	0.13-5.9	2.25	0.43	00.17	2.4	-	
β-Pinene	1.143	10.80	15.7	0.63-31.49	23.89	-	-	23.01	1.5	
Limonene	98.072	53.61	64.54	37.63-69.71	29.52	77.44	55.40	44.75	82.96	

Table 5. Comparison of compounds in orange essential oil (Citrus sinensis) and other lemon essential oils

		-		-					
		Citrus	Citrus	Citrus	Citrus	Citrus	Citrus	Citrus	Citrus
		meyerii	latifolia	karna	limettioides	bergamia	lumia	hystrix	aurantifolia
	In this	2005	2005	2009	2012	2012	2018	2019	2020
	study	[43]	[20]	[29]	[44]	[45]	[46]	[47]	[22]
	Vietnam	Italy	Brazil	India	India	Tunisia	Italy	Thailand	Vietnam
a-Pinene	0.785	1.33-2.25	1.9	1.227	0.865	0.48	0.62	2.22	1.855
β-Pinene	1.143	1.04-16.90	12.4	1.8	2.933	4.38	6.89	21.10	11.287
Limonene	98.072	51.95-79.7	47.5	92.310	89.089	59.21	48.91	25.28	65.988

Table 6. Comparison of compounds in the essential oils of orange (Citrus sinensis), Citrus paradise, and Citrus reticulate

	In this	Citrus paradise							Citrus reticulate		
		2006	2010	2015	2020	2020	2021	2021	2012	2021	2021
	study	[27]	[39]	[9]	[48]	[21]	[42]	[49]	[30]	[42]	[36]
	Vietnam	Pakistan	Korea	Argentina	China	Algeria	Bulgaria	Algeria	Tunisia	Bulgaria	China
a-Pinene	0.785	1.26	1.0	0.60	0.76	0.89	-	1.08	0.39-1.25	-	0.62-1.22
β-Pinene	1.143		-	-	0.05	1.06	1.13	-	0.06-1.59	1.01	2.00
Limonene	98.072	86.27	94.20	92.60	93.33	87.51	91.78	67.22	51.81-69.0	84.88	79.13-91.54

In addition, this can also be shown that because each geographical region, climatic conditions, farming, and harvesting conditions will greatly affect the quality as well as the content of volatile compounds present in the plants.

# Assessment of Performance of Hydrodistillation Equipment 50 L/Batch

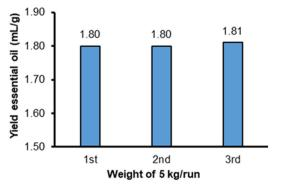
In order to evaluate the stable operation of the oil hydrodistillation equipment with the capacity of 50 L/batch, this study carried out 3 times of 5 kg scales with optimal conditions. The yield of the obtained essential oil was 1.8-1.81 mL/g. The results shown in Fig. 5 and Table 7 show that after 3 times of hydrodistillation at 5 kg, the yield of the obtained essential oil did not change significantly (almost 1.8 mL/g) due to errors in the extraction process, making the essential oil anhydrous. In terms of color and scent, the essential oils obtained through 3 times of applications have the same color and characteristic scent of orange. When analyzing the content of compounds in orange essential oil by GC-MS method, 3 components were detected, with Limonene compound being the main component accounting for a high content of 98.144-98.182%, a-pinene (0.655-0.734%) and  $\beta$ -pinene (1.114 and 1.163%). Most of these compounds changed insignificantly over the measurements. This shows that this 50 L capacity essential oil distiller works stably and obtains good quality and content without changing the yield and volatile compounds content.

Through the process of orange essential oil hydrodistillation on this equipment 50 L, it was found that the equipment is easy to operate, stable, does not cause noise, and recovers the yield of the essential oil between scales. However, the device still has some shortcomings, such as the small input material space, which makes it difficult to input peels, and the small place where the

residue is left after distillation, so the process of getting the residue is still hindered.

#### CONCLUSION

This study investigated the factors affecting the hydrodistillation of orange essential oil on a 50 L/batch device with a weight scale of 3 kg and 5 kg. The results show that after pre-treatment, the orange peels are ground into small pieces, put into the raw material tank of the distillation device, the amount of water is added to the distillation system at a ratio of 1:3 (g/g) at a heating temperature of 130 °C and a distillation time of 140 min. A comparison of the content of the essential oil compounds obtained on the 3 kg and 5 kg scales is also provided. The results show that at the above optimal conditions, the yield of the obtained essential oil did not change significantly (about 1.8 mL/g), and the volatile components in the essential oils of these two scales also did not change in composition and content. Accordingly, Limonene compounds are the main compounds accounting for over 98%. Therefore, the device is rated as easy to operate, stable, does not cause noise, and recovers a stable yield of essential oil between implementation times.



**Fig 5.** The yield of essential oil obtained after 3 times by 5 kg scales

14010 /	Tuble / Composition and content of compounds in orange essential on at o hig searces										
Peak	R.T (min)	Compoundo									
Peak	K.1 (IIIII)	Compounds	1	2	3						
1	7.136	a-Pinene	0.717	0.655	0.734						
2	9.781	β-Pinene	1.114	1.163	1.123						
3	11.705	Limonene	98.170	98.182	98.144						

Table 7. Composition and content of compounds in orange essential oil at 5 kg scales

# ACKNOWLEDGMENTS

This research was funded by Nguyen Tat Thanh University, Ho Chi Minh City, Vietnam.

# REFERENCES

- [1] Kaskoos, R.A., 2019, Essential oil analysis by GC-MS and analgesic activity of *Lippia citriodora* and *Citrus limon, J. Essent. Oil Bear. Plants*, 22 (1), 273-281.
- [2] Gaff, M., Esteban-Decloux, M., and Giampaoli, P., 2020, Bitter orange peel essential oil: A review of the different factors and chemical reactions influencing its composition, *Flavour Fragrance J.*, 35 (3), 247– 269.
- [3] Flamini, G., Pistelli, L., Nardoni, S., Ebani, V.V., Zinnai, A., Mancianti, F., Ascrizzi, R., and Pistelli, L., 2019, Essential oil composition and biological activity of 'Pompia', a Sardinian citrus ecotype, *Molecules*, 24 (5), 908.
- [4] Tran, T.H., Nguyen, D.T., Phu, T.N.N., Ho, V.T.T., Vo, D.V.N., Bach, L.G., and Nguyen, T.D., 2019, Research on lemongrass oil extraction technology (Hydrodistillation, microwave-assisted hydrodistillation), *Indones. J. Chem.*, 19 (4), 1000– 1007.
- [5] Teneva, D., Denkova-Kostova, R., Goranov, B., Hristova-Ivanova, Y., Slavchev, A., Denkova, Z., and Kostov, G., 2019, Chemical composition, antioxidant activity and antimicrobial activity of essential oil from *Citrus aurantium* L zest against some pathogenic microorganisms, *Z. Naturforsch., C: Biosci.*, 74 (5-6), 105–111.
- [6] Ngo, T.C.Q., Dao, T.P., Tran, T.H., Le, T.H.N., Pham, M.Q., Nguyen, N.H., Tran, Q.T., 2020, Application of response surface methodology in the process of extracting essential oil from the Calamondin (*Citrus microcarpa*) peels, *IOP Conf. Ser.: Mater. Sci. Eng.*, 736, 022062.
- [7] Idoko, J.E., and Ileke, K.D., 2020, Comparative evaluation of insecticidal properties of essential oils of some selected botanicals as bio-pesticides against Cowpea bruchid, *Callosobruchus maculatus* (Fabricius) [Coleoptera: Chrysomelidae], *Bull. Natl. Res. Cent.*, 44 (1), 119.

- [8] Isman, M.B., 2020, Bioinsecticides based on plant essential oils: A short overview, Z. Naturforsch., C: Biosci., 75 (7-8), 179–182.
- [9] Vasek, O.M., Cáceres, L.M., Chamorro, E.R., and Velasco, G.A., 2015, Antibacterial activity of *Citrus paradisi* essential oil, *J. Nat. Prod.*, 8, 16–26.
- [10] Sevindik, E., Aydın, S., Sujka, M., Apaydın, E., Yıldırım, K., and Palas, G., 2021, GC-MS analysis and evaluation of antibacterial and antifungal activity of essential oils extracted from fruit peel of *Citrus aurantium* L. (Rutaceae) grown in the West Anatolian area, *Erwerbs-Obstbau*, 63, 135–142.
- [11] Mohan, L., Negi, A., Melkani, A.B., and Dev, V., 2011, Chemical composition and antibacterial activity of essential oil from Salvia mukerjeei, *Nat. Prod. Commun.*, 6 (12), 1949–1952.
- [12] Kamal, G.M., Anwar, F., Hussain, A.I., Sarri, N., and Ashraf, M.Y., 2011, Yield and chemical composition of Citrus essential oils as affected by drying pre-treatment of peels, *Int. Food Res. J.*, 18 (4), 1275–1282.
- [13] Tran, T.K.N., Ngo, T.C.Q., Tran, T.H., Tran, T.T., Huynh, X.P., Do, V.D., Nguyen, K.T., Nguyen, M.V., and Bach, L.G., 2020, Yields and composition of Persian lime essential oils (*Citrus latifolia*) from Hau Giang province, Vietnam extracted by three different extraction methods, *IOP Conf. Ser.: Mater. Sci. Eng.*, 991, 012130.
- [14] Matuka, T., Oyedeji, O., Gondwe, M., and Oyedeji, A., 2020, Chemical composition and *in vivo* antiinflammatory activity of essential oils from *Citrus sinensis* (L.) osbeck growing in South Africa, J. *Essent. Oil Bear. Plants*, 23 (4), 638–647.
- [15] Caputo, L., Cornara, L., Bazzicalupo, M., De Francesco, C., De Feo, V., Trombetta, D., and Smeriglio, A., 2020, Chemical composition and biological activities of essential oils from peels of three citrus species, *Molecules*, 25 (8), 1890.
- [16] Farahmandfar, R., Tirgarian, B., Dehghan, B., and Nemati, A., 2020, Changes in chemical composition and biological activity of essential oil from Thomson navel orange (*Citrus sinensis* L. osbeck) peel under freezing, convective, vacuum, and

750

microwave drying methods, *Food Sci. Nutr.*, 8 (1), 124–138.

- [17] Oboh, G., Ademosun, A.O., Olumuyiwa, T.A., Olasehinde, T.A., Ademiluyi, A.O., and Adeyemo, A.C., 2017, Insecticidal activity of essential oil from orange peels (*Citrus sinensis*) against *Tribolium confusum*, *Callosobruchus maculatus* and *Sitophilus oryzae* and its inhibitory effects on acetylcholinesterase and Na<sup>+</sup>/K<sup>+</sup>-ATPase activities, *Phytoparasitica*, 45 (4), 501–508.
- [18] Radan, M., Parčina, A., and Burčul, F., 2018, Chemical composition and antioxidant activity of essential oil obtained from bitter orange peel (*Citrus aurantium* L.) using two methods, *Croat. Chem. Acta*, 91 (1), 125–128.
- [19] Gioffrè, G., Ursino, D., Labate, M.L.C., and Giuffrè, A.M., 2020, The peel essential oil composition of bergamot fruit (*Citrus bergamia*, Risso) of Reggio Calabria (Italy): A review, *Emir. J. Food Agric.*, 32 (11), 835–845.
- [20] Atti-Santos, A.C., Rossato, M., Serafini, L.A., Cassel, E. and Moyna, P., 2005, Extraction of essential oils from lime (*Citrus latifolia* Tanaka) by hydrodistillation and supercritical carbon dioxide, *Braz. Arch. Biol. Technol.*, 48 (1), 155–160.
- [21] Nour el Houda, A.K., Ali, B., Ahmed, A., Salah, O., and Yazid, F.C., 2020, Chemical composition, antimicrobial and insecticidal activities of *Citrus paradisi* peel essential oil from Algeria, *J. Microbiol.*, *Biotechnol. Food Sci.*, 9 (6), 1093–1098.
- [22] Ngo, T.C.Q., Tran, T.K.N., Dao, T.P., Tran, T.H., Ngo, H.D., Huynh, X.P., Tran, T.T., and Mai, H.C., 2020, Yield and composition analysis of Vietnamese lemon (*Citrus aurantifolia*) essential oils obtained from hydrodistillation and microwave-assisted hydrodistillation, *IOP Conf. Ser.: Mater. Sci. Eng.*, 991, 012123.
- [23] Phat, D.T., Tuyen, K.C., Huynh, X.P and Truc, T.T., 2020, Extraction process optimization and characterization of the pomelo (*Citrus grandis* L.) peel essential oils grown in Tien Giang Province, Vietnam, *Nat. Volatiles Essent. Oils*, 7 (4), 26–33.

- [24] Hudz, N., Makowicz, E., Shanaida, M., Białoń, M., Jasicka-Misiak, I., Yezerska, O., Svydenko, L., and Wieczorek, P.P., 2020, Phytochemical evaluation of tinctures and essential oil obtained from *Satureja montana* herb, *Molecules*, 25 (20), 4763.
- [25] Gömöri, C., Vidács, A., Kerekes, E.B., Nacsa-Farkas, E., Böszörményi, A., Vágvölgyi, C., and Krisch, J., 2018, Altered antimicrobial and antibiofilm forming effect of thyme essential oil due to changes in composition, *Nat. Prod. Commun.*, 13 (4), 483–487.
- [26] Ibáñez, M.D., Sanchez-Ballester, N.M., and Blázquez, M.A., 2020, Encapsulated limonene: A pleasant lemon-like aroma with promising application in the agri-food industry. A review, *Molecules*, 25 (11), 2598.
- [27] Heydari, M., Rostami, O., Mohammadi, R., Banavi, P., Farhoodi, M., Sarlak, Z., and Rouhi, M., 2021, Hydrodistillation ultrasound-assisted green extraction of essential oil from bitter orange peel wastes: Optimization for quantitative, phenolic, and antioxidant properties, *J. Food Process. Preserv.*, 45 (7), e15585.
- [28] Ahmad, M.M., Ur-Rehman, S., Iqbal, Z., Anjum, F.M., and Sultan, J.I., 2006, Genetic variability to essential oil composition in four citrus fruit species, *Pak. J. Bot.*, 38 (2), 319–324.
- [29] Malhotra, S., Suri, S., and Tuli, R., 2009, Antioxidant activity of citrus cultivars and chemical composition of *Citrus karna* essential oil, *Planta Med.*, 75 (1), 62–64.
- [30] Bourgou, S., Rahali, F.Z., Ourghemmi, I., and Tounsi, M.S., 2012, Changes of peel essential oil composition of four Tunisian citrus during fruit maturation, *Sci. World J.*, 2012, 528593.
- [31] Bozkurt, T., Gülnaz, O., and Kaçar, Y.A., 2017, Chemical composition of the essential oils from some citrus species and evaluation of the antimicrobial activity, *IOSR J. Environ. Sci., Toxicol. Food Technol.*, 11 (10), 1–8.
- [32] Zhang, L.L., Yang, Z.Y., Fan, G., Ren, J.N., Yin, K.J., and Pan, S.Y., 2019, Antidepressant-like effect of *Citrus sinensis* (L.) Osbeck essential oil and its main

component limonene on mice, J. Agric. Food Chem., 67 (50), 13817–13828.

- [33] Benazzouz, K., Belkahla, H., Hamiche, S., and El Hattab, M., 2020, Effect of *Citrus* stubborn disease (*Spiroplasma citri*) on chemical composition of orange (*Citrus sinensis* (L) Osbeck) essential oil fruits, *Int. J. Fruit Sci.*, 20 (Suppl. 3), S1360–S1372.
- [34] Eliuz, E.A.E., Yabalak, E., and Sicak, Y., 2020, Chemical composition and antimicrobial activity of essential oil of *Citrus sinensis*: Interaction with ampicillin and fluconazole, *Rev. Roum. Chim.*, 65 (10), 899–907.
- [35] Khalid, K.A., and Ahmed, A.M.A., 2020, Agriculture locations induced variations in the essential oil of Valencia orange, *J. Essent. Oil Bear. Plants*, 23 (6), 1438–1449.
- [36] Lin, X., Cao, S., Sun, J., Lu, D., Zhong, B., and Chun, J., 2021, The chemical compositions, and antibacterial and antioxidant activities of four types of citrus essential oils, *Molecules*, 26 (11), 3412.
- [37] Sanei-Dehkordi, A., Sedaghat, M.M., Vatandoost, H., and Abai, M.R., 2016, Chemical compositions of the peel essential oil of *Citrus aurantium* and its natural larvicidal activity against the malaria vector *Anopheles stephensi* (Diptera: Culicidae) in comparison with *Citrus paradis*, J. Arthropod Borne Dis., 10 (4), 577–585.
- [38] Farahmandfar, R., Tirgarian, B., Dehghan, B., and Nemati, A., 2019, Comparison of different drying methods on bitter orange (*Citrus aurantium* L.) peel waste: Changes in physical (density and color) and essential oil (yield, composition, antioxidant and antibacterial) properties of powders, *J. Food Meas. Charact.*, 14 (2), 862–875.
- [39] Yang, S.A., Jeon, S.K., Lee, E.J., Shim, C.H., and Lee, I.S., 2010, Comparative study of the chemical composition and antioxidant activity of six essential oils and their components, *Nat. Prod. Res.*, 24 (2), 140–151.
- [40] Paw, M., Begum, T., Gogoi, R., Pandey, S.K., and Lal, M., 2020, Chemical composition of *Citrus limon* L. Burmf peel essential oil from North East India, *J. Essent. Oil Bear. Plants*, 23 (2), 337–344.

- [41] Gomes, P.R.B., de Sousa, D.A., Everton, G.O., Fontenele, M.A., e Marques, J.N.L., de Freitas, A.C., Hunaldo, V.K.L., Louzeiro, H.C., de Paula, M.L., Reis, J.B., Melo, A.V., de Lima, H.S., and Filho, V.E.M., 2020, Chemical composition and larvicidal activity of *Citrus limonia* Osbeck bark essential oil, *J. Med. Plants Res.*, 14 (7), 354–358.
- [42] Denkova-Kostova, R., Teneva, D., Tomova, T., Goranov, B., Denkova, Z., Shopska, V., Slavchev, A., and Hristova-Ivanova, Y., 2021, Chemical composition, antioxidant and antimicrobial activity of essential oils from tangerine (*Citrus reticulata* L.), grapefruit (*Citrus paradisi* L.), lemon (*Citrus lemon* L.) and cinnamon (*Cinnamomum zeylanicum Blume*), Z. Naturforsch., C: Biosci., 76 (5-6), 175–185.
- [43] Verzera, A., Trozzi, A., Zappalá, M., Condurso, C., and Cotroneo, A., 2005, Essential oil composition of *Citrus meyerii* Y. Tan and *Citrus medica* L. cv. Diamante and their lemon hybrids, *J. Agric. Food Chem.*, 53 (12), 4890–4894.
- [44] Vasudeva, N., and Sharma, T., 2012, Chemical Composition and antimicrobial activity of essential oil of *Citrus limettioides* Tanaka, *J. Pharm. Technol. Drug Res.*, 1, 2.
- [45] Nabiha, B., Abdelfatteh, E.O., Faten K., Herve, C., and Moncef, C.M., 2010, Chemical composition of bergamot (*Citrus bergamia* Risso) essential oil obtained by hydrodistillation, *J. Chem. Chem. Eng.*, 4 (4), 60–62.
- [46] Smeriglio, A., Alloisio, S., Raimondo, F.M., Denaro, M., Xiao, J., Cornara, L., and Trombetta, D., 2018, Essential oil of *Citrus lumia* Risso: Phytochemical profile, antioxidant properties and activity on the central nervous system, *Food Chem. Toxicol.*, 119, 407–416.
- [47] Sreepian, A., Sreepian, P.M., Chanthong, C., Mingkhwancheep, T., and Prathit, P., 2019, Antibacterial activity of essential oil extracted from *Citrus hystrix* (Kaffir Lime) peels: An *in vitro* study, *Trop. Biomed.*, 36 (2), 531–541.
- [48] Deng, W., Liu, K., Cao, S., Sun, J., Zhong, B., and Chun, J., 2020, Chemical composition,

antimicrobial, antioxidant, and antiproliferative properties of grapefruit essential oil prepared by molecular distillation, *Molecules*, 25 (1), 217.

[49] Kaanin, G., Fatiha, B., Magdalena, B., Hadjal, S.,

Madani, K., and Nerín, C., 2021, *Citrus × paradisi* essential oil as a promising agent for margarine storage stability: Composition and antioxidant capacity, *J. Food Process. Preserv.*, 45 (5), e15374.