# COPPER (Cu<sup>2+</sup>) REMOVAL FROM WATER USING NATURAL ZEOLITE FROM GEDANGSARI, GUNUNGKIDUL, YOGYAKARTA

Wahyu Wilopo<sup>\*1</sup>, Septiawan Nur Haryono<sup>1</sup>, Doni Prakasa Eka Putra<sup>1</sup>, I Wayan Warmada<sup>1</sup>, and Tsuyoshi Hirajima<sup>2</sup>

<sup>1</sup>Department of Geological Engineering, Faculty of Engineering, Universitas Gadjah Mada, Indonesia <sup>2</sup>Department of Earth Resources Engineering, Kyushu University, Japan

### Abstract

Development of indusrialization and urbanization not only increase economic growth but also contribute to the environmental degradation, especially contamination of heavy metals in water. In other side, there are many geological materials have capability to immobilize heavy metals. Therefore, the objective of this research is to know the maximum capacity of natural zeolite from Trembono area, Gunung Kidul regency to immobilize copper ( $Cu^{2+}$ ) from water and to understand their mechanism. This experiment was carry out by a batch test. The result showed that the maximum capacity of zeolite to immobilize Cu (qmax) is 63,69 mmolCu/kg Zeolite according to Langmuir adsorption equilibrium model. In addition, the capability to immobilize Cu will increases due to decreasing the grain size. The result of this research can be used as an alternative for waste water treatment, especially Cu.

**Keywords**: Removal, copper  $(Cu^{2+})$ , natural zeolite, Langmuir isotherm.

## 1 Introduction

Industrialization and urbanization have led to an increase in environmental problems. Water is particularly vulnerable to contaminate from discharge of waste-waters by various industries. The increasing presence of heavy metals such copper, zinc, cadmium and lead in rivers and streams is very problematic due to their great toxicity (Stum and Morgan, 1996). The recent development of new technologies for the decontamination of soils, sediments, mining residues and sewage sludge (municipal and industrial) has led to the production of heavy metal loaded leachates. The situation persists and it will continue to cause substantial loss of human lives unless it is seriously dealt with all levels. In the developing countries treatment plants are expensive, the ability to pay for services in minimal and skills as well as technology are scarce.

In order to alleviate the prevailing difficulties, approaches should focus on sustainable water treatments systems that are low cost, robust and require minimal maintenance and operator skills. Locally available materials can be used towards achieving sustainable safe portable water supply. Yogyakarta city is one of big cities in Indonesia that facing the problem about groundwater quality. There are many home industries like silver, leather and batik. These home industries produce liquid waste that contains some heavy metals. Recent study of heavy metals in groundwater at Yogyakarta City was conducted by Putra (2007), shows that the concentration of some heavy metals in groundwater more than the maximum Drinking Water Standard (WHO), were measured commonly in samples from urban-

<sup>\*</sup>Corresponding author: WAHYU WILOPO, Department of Geological Engineering, Faculty of Engineering, Universitas Gadjah Mada, Jl. Grafika 2, Yogyakarta 55281. E-mail: wwilopo@gadjahmada.edu

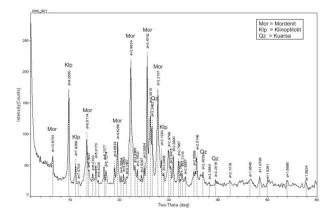


Figure 1: X-ray diffraction analysis of zeolite showing the presence of mineral phases, including zeolite minerals, mordenite (Mor) and clinoptilolite (Klp).

commercial/industrial areas such as canning factory, metal/machine industry, home industries of metal finishing workshops - jewellery craft, batik-textile painting, car/motorcycle workshops and bus station.

Therefore, the aim of this research is to immobilize copper  $(Cu^{2+})$  in water using natural zeolite as an adsorbent.

## 2 Experimental

#### 2.1 Material

The reactive material is a natural zeolite from Trembono, Gunungkidul, DIY. The natural zeolite was grinded become sand size and directly used without any activation. Analysis of surface area using Brunauer Emmet Teller (BET) method of natural zeolite is 75  $m^2g$ -1. It has also cation exchange value (CEC) is 67.37 mg Na2O/100 gr zeolite. Based on the XRD and SEM analyses (Figures 1 and 2) of zeolite consist zeolite minerals, mordenite (Mor) and clinoptilolite (Klp). Bulk-geochemistry of Gunungkidul zeolite are virtually identical, characterized by major oxides SiO<sub>2</sub> (72 wt.%), Al<sub>2</sub>O<sub>3</sub> (9-11 wt.%), FeO (1.6 wt.%), MgO (0.8-1.2 wt.%), CaO (3.3-4.5 wt.%), Na2O (1.1-1.5 wt.%), K2O (0.7-1 wt.%) and H<sub>2</sub>O (8 wt.%) (Idrus et al., 2007).

According to the EDX from SEM in the Figure 3 and Tabel 1 showed that Si/Al ratio is




Figure 2: Scanning electron micrograph of mordenite needles/fibers [Mor] in zeolite.

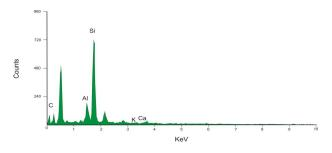


Figure 3: EDX peaks from SEM in Figure 2.

very high. This data support to the present of mordernit and clipnotilolite in the zeolite material becaue Si/Al ratio of modernite and clipnotilolite are 4.5 to 5.5 and 4.5 to 5.2, respectively.

#### 2.2 Batch Experiments

Several batch tests were performed to determine the capability of zeolite to remove  $Cu^{2+}$ in water. Five gram of zeolite was used to find the sorption isotherm of Cu onto zeolite

Table 1: Composition of Zeolite from EDX in Figure 2.

Element	KeV	Massa %	At%
0		45.31	
Al	1,486	6.41	6.42
Si	1,739	33.08	63.61
K	3,312	1.04	0.72
Ca	3,690	2.59	3.49

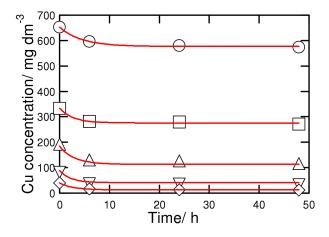


Figure 4: Sorption of Cu onto zeolite at initial pH 5 and  $25^{\circ}C$ .

using 0.3 dm-3 solutions containing different concentrations of  $Cu^{2+}$  with initial pH 5. All solutions of  $Cu^{2+}$  were prepared using  $CuSO_4$ special grade. All solutions were shaken at 100 rpm and 25°C until sorption equilibrium was attained. Cupper concentration was determined by Atomic Absorption Spectrophotometer (AAS).

## 3 Result and Discussion

The raw data for sorption isotherm of  $Cu^{2+}$  onto zeolite at 25°C was presented in Figure 4. The equilibrium pHs of the solutions from zeolite are 5.5-6.8, all of them are higher than the initial pH. It shows that the sorption equilibrium was achieved after 24 hour. Figure 4. Sorption of Cu onto zeolite at initial pH 5 and 25°C. Langmuir isotherm model was fitted to the sorption isotherm data of Cu onto Zeolite following this equation:

$$Q = \frac{q_{\max}C_e}{(C_e + K_d)} \tag{1}$$

Where Qmax is the maximum of sorbed Cu per unit amount of sorbents (mmol kg<sup>-1</sup>),  $K_d$  is the dissociation coefficient of the soluteadsorbent complex which represents the affinity between the solute and the adsorbent. The Langmuir model was fitted to the equilibrium data of Cu sorption onto Zeolite with  $R^2$  is 0.99 as shown in Figures 5 and 6 following the eq.

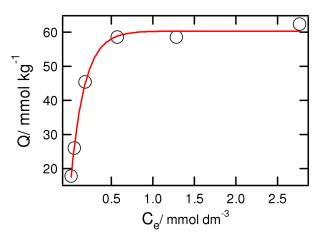


Figure 5: Plots for sorption of Zn onto zeolite showing Langmuir isotherm fits to the data.

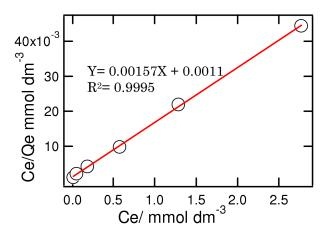


Figure 6: Plots for sorption of Cu onto zeolite showing linearized Langmuir isotherm fits to the data.

(2). The maximum capacity of zeolite to immobilize Cu is 63.69 mmol  $kg^{-1}$  as shown in Table 2.

$$Q = \frac{63.69C_e}{(C_e + 13.33)} \tag{2}$$

The effect of zeolite grain size was also studied using zeolite with mesh number 5-8, 16 -25 and 60 - 115. It shows that the zeolite with fine grain size (mesh 60 - 115) is more effective than others due to increase of surface area of zeolite as shown in Figure 7.

Analysis of cations concentration before the experiment and after reach the equilibrium shows that mostly of cations concentration after reach the equilibrium were higher than

Sorbent Q<sub>max</sub> (mmolkg<sup>-1</sup>) R<sup>2</sup>  $K_l$ 0.99 Zeolite 63.69 14.27Cu Concentration/ mg dm<sup>-3</sup> 110 🚺 Mesh of 5 - 8 0 105 Mesh of 16 -25 Mesh of 60 - 115 Δ 100 95 90 0 10 20 30 40 Time/ h

Table 2: Summary of Langmuir constants insorption isotherm of Cu onto zeolite.

Figure 7: The effect of grain size in the Cu immobilization by zeolite.

before the experiment especially for Sodium (Table 3). This data indicate that the mechanism of Cu immobilization onto zeolite not only by physical sorption due to high surface area but also cation exchange.

# 4 CONCLUSIONS

From this study it is concluded that zeolite are good sorbent of Cu. The adsorption isotherm analysis using zeolite was found to follow the Langmuir for single metal system. The maximum Cu removal was estimated 63.69 mmol  $kg^{-1}$  of zeolite according to the Langmuir equation. The mechanism of Cu immobilization onto zeolite is not only physical sorption due to high surface area of zeolite but also cations exchange.

Table 3: Cations concentration before and after the experiment.

$\begin{array}{c c c c c c c c c c c c c c c c c c c $	Cation (mg dm <sup>-3</sup> )	(0 hours)			After reach equili- brium (48 hours)		
Cu 0 0 10.2 0 0 21	(ing uni ) -	Enl. 1	Enl. 3	Enl. 6	Enl. 1	Enl. 3	Enl. 6
Na <sup>2+</sup> 20 16 16 48 40 32	Ca <sup>2+</sup>	0	0	16.2	0	0	21
	Na <sup>2+</sup>	20	16	16	48	40	32

## Acknowledgment

Financial supports were provided by the Research Grant for International Collaboration and International Publication from DP2M DIKTI.

#### References

- Idrus, A., Titisari, A.D., Sudiyo, R. and Soekrisno, R., (2007): Development of a zeolites-based industry through an integrated study on characterization, quality improvement and utilization as additive fertilizer materials of natural zeolite deposits from Yogyakarta, Indonesia, Report of Hilink Project, unpublished.
- Putra, D.P.E (2007): The Impact of Urbanization on Groundwater Quality, A Case Study in Yogyakarta City – Indonesia, Mitteilungen zur Ingenieurgeologie und Hydrogeologie, Heft 96, 148 S, Oct 2007, Herausgegeben vom Lehrstuhl fuer Ingenieurgeologie und Hydrogeologie, Univ.-RWTH Aachen, Germany.
- Stumm, W., Morgan, J.J., 1996. The Solid–Solution Interface, Aquatic Chemistry Chemical Equilibria and Rates in Natural Waters. Wiley Interscience, USA.
- Wilopo, W., Sasaki, K., Hirajima, T., Yamanaka, T., (2008): Immobilization of Arsenic and Manganese in Contaminated Groundwater by Permeable Reactive Barrier Using Zero Valence Iron and Sheep Manure, Materials Transactions, Vol.19(10), (2008) pp.2265 - 2274.